

91 Audi connect & Infotainment Warranty Submission Instructions for MY23 and Onwards

91 23 57 2068171/3 January 3, 2023. Supersedes Technical Service Bulletin Group 91 number 22-50 dated November 23, 2022, for reasons listed below.

Model(s)	Year	VIN Range	Vehicle-Specific Equipment
All Audi Vehicles	2023 – 2024	All	Not Applicable

Condition

REVISION HISTORY				
Revision	Date	Purpose		
3	-	Revised Warranty (Added additional damage codes)		
2	11/23/2022	Revised Warranty (Added additional damage codes)		
1	11/04/2022	Initial publication		

Customer statement:

The customer concerns are related to the infotainment system or Audi connect.

Workshop findings:



Please note: This TSB does not contain any repair instructions. It provides information on new damage codes related to the infotainment system and Audi connect, which should be used from MY23 onwards.

Please use these new damage codes when invoicing the concerns described in the "Warranty accounting instructions" section.

More new damage codes will be added in subsequent revisions.


Technical Background

The damage codes that have been used up to now for concerns related to functions of the infotainment system and Audi connect (0039 and 0040) are often insufficient for describing the cause or conditions of a customer concern. Audi has expanded the existing concept for damage codes related to the infotainment system and Audi connect to enable more specific invoicing.

Please refer to the "Warranty" section for how to apply it.

Page 1 of 6

^{© 2023} Audi of America, Inc.



Production Solution

Not applicable.

Service

Required.

Warranty

The following new information/principles apply concerning selecting the correct service number and the newly defined damage codes when invoicing for concerns related to the infotainment system and Audi connect. Please refer to Audi Warranty Communication **AWC-22-12** at www.audi-wpi.com for further information.



Selecting service number


- 1. Service number 9107 may not be used to invoice the replacement of parts. This service number is only for technical issues not caused by the vehicle, such as issues with the mobile network or backend server.
- 2. Work performed on the vehicle due to an issue not caused by the vehicle must be invoiced using service number 9107 and not the service number for the component on which the repair was performed. Examples of this type would be a terminal 30 reset based on instructions given in response to a technical repair query from TAC or Audi connect Technical Support or reporting obligation during a technical launch.
- 3. The service number for a control unit (e.g. 9145, 9170, or 9196) should be used when submitting a warranty claim <u>only if the component in question was determined to be the root cause</u> of the customer concern (e.g., if the control unit had to be replaced).

Service number	Component/meaning
9170	Telematics control unit
	Diagnostic address 0075
	OCU3 or OCU4
	Models: A3, Q3, Q4 (including S and RS versions)
	System designation in the diagnostic log includes "OCU"
9145	Transmitter and receiver unit
	Diagnostic address 0075
	Connectivity box Low or Connectivity box High (ConBox)
	Models: A4, A5, Q5, A6, A7, Q7, A8, Q8, e-tron, e-tron GT
	(including S and RS versions)

Page 2 of 6

© 2023 Audi of America, Inc.

Technical Service Bulletin



	System designation in the diagnostic log includes "ConBox" or "CB_H_"	
9196	Control unit for display and operating unit Diagnostic address 005F Information electronics (MMI) Models: all	
9107	<u>Online services</u> Audi connect systems or components outside of the vehicle (e.g., mobile network provider or the backend server)	
9103	<u>Rear MMI control panel</u> Rear seat wireless control head (SCON) Models: A8	
9193	<u>Touch screen display unit</u> Front MMI touch-screen display (both single and dual displays)	
9194	<u>Display unit</u> Front MMI display (non touch-screen)	



Damage code

New damage codes have been created for specific service numbers for particular concerns.

A039 = Emergency call button LED is not green (SOS is Red)


- A139 = myAudi login error (Customer cannot log into myAudi in MMI)
- A239 = screen off, sound is working
- A339 = Online map update not available
- A439 = Online map update error
- A539 = MMI not starting, welcome screen
- A639 = display flickers/distorted
- A739 = Touch display responds without any contact being made
- A839 = Navigation destination deleted/missing
- A939 = display blue

As a result, the following additional combinations may be used for invoicing:

Page 3 of 6

© 2023 Audi of America, Inc.

Technical Service Bulletin



Service number / damage code	Concern	Explanation/ Cause Detected
9107 / A039	The emergency call LED is not green.	For work performed on a vehicle due to an issue not caused by vehicle technology
9145 / A039	The emergency call LED is not green.	The emergency call module causes this issue, and the system designation is " <u>ConBox</u> " or "CB_H_" (diagnostic address 0075 for A4, A5, Q5, A6, A7, Q7, A8, Q8, e-tron, & e-tron GT)
9170 / A039	The emergency call LED is not green.	The emergency call module causes this issue, and the system designation is " <u>OCU</u> " (diagnostic address 0075 for A3, Q3, & Q4)
9107 / A139	The myAudi login in the vehicle does not work.	For work performed on a vehicle due to an issue not caused by vehicle hardware
9196 / A139	The myAudi login in the vehicle does not work.	The issue is caused by the information electronics control unit (diagnostic address 005F).
9103 / A239	Nothing is shown on the screen, but the sound output is working.	The complaint relates to a display in the rear of the vehicle.
9193 / A239	Nothing is shown on the screen, but the sound output is working.	A faulty front touch display was found to be the cause
9194 / A239	Nothing is shown on the screen, but the sound output is working.	A faulty front display was found to be the cause (MMI displays without touch function).
9196 / A239	Nothing is shown on the screen, but the sound output is working.	The issue is caused by the information electronics (diagnostic address 005F).
9107 / A339	No online map update is offered in the vehicle.	For work performed on a vehicle due to an issue not caused by vehicle technology
9196 / A339	No online map update is offered in the vehicle.	The issue is caused by the information electronics (diagnostic address 005F).
9107 / A439	An online map update was started but is canceled or shows an error message.	For work performed on a vehicle due to an issue not caused by vehicle technology
9196 / A439	An online map update was started but is canceled or shows an error message.	The issue is caused by the information electronics (diagnostic address 005F).

Page 4 of 6

© 2023 Audi of America, Inc.

Technical Service Bulletin



9170 / A539	The MMI gets stuck on the welcome screen after it is switched on.	The emergency call module causes this issue, and the system designation includes "OCU" (diagnostic address 0075).
9196 / A539	The MMI gets stuck on the welcome screen after it is switched on.	The issue is caused by the information electronics (diagnostic address 005F).
9193 / A639	The display flickers or appears to be distorted.	A front touch display was found to be the cause.
9196 / A639	The display flickers or appears to be distorted.	The issue is caused by the information electronics (diagnostic address 005F).
9193 / A739	A stored navigation destination, the most recent destinations or the home address deletes itself.	A front touch display was found to be the cause.
9107 / A839	A stored navigation destination, the most recent destinations or the home address deletes itself.	For work performed on a vehicle due to an issue not caused by vehicle technology
9196 / A839	A stored navigation destination, the most recent destinations or the home address deletes itself.	The issue is caused by the information electronics (diagnostic address 005F).
9196 / A939	The screen is blue on one or both front displays.	The issue is caused by the information electronics (diagnostic address 005F).
9193 / A939	The screen is blue on one or both front displays.	A front touch display was found to be the cause.
9194 / A939	The screen is blue on one or both front displays.	A front display was found to be the cause (display without touch function).

More new damage codes will be defined in the future and published in subsequent revisions of this technical service bulletin.


If the repair in the warranty claim does not correspond to one of the concerns included in the table above, please continue to use damage codes 0039 and 0040.



An overview of the current infotainment & Audi connect components and their corresponding service numbers are provided in the attachment.

Page 5 of 6

© 2023 Audi of America, Inc.



Additional Information

Please refer to Audi Warranty Communication, AWC-22-12: Infotainment System/connect Claim Coding.

All parts and service references provided in this TSB (2068171) are subject to change and/or removal.

©2023 Audi of America, Inc. All rights reserved. The information contained in this document is based on the latest information available at the time of printing and is subject to the copyright and other intellectual property rights of Audi of America, Inc., its affiliated companies, and its licensors. All rights are reserved to make changes at any time without notice. No part of this document may be reproduced, stored in a retrieval system, or transmitted in any form or by any means, electronic, mechanical, photocopying, recording, or otherwise, nor may these materials be modified or reposted to other sites, without the prior expressed written permission of the publisher.

© 2023 Audi of America, Inc.

Page 6 of 6