

Service and Parts Business

Technical Journal

TITLE: **Tailgate Operation REF NO: ISSUING DEPARTMENT:** CAR MARKET: TJ 35459.1.1 **Technical Service United States and Canada** PARTNER: **ISSUE DATE:** STATUS DATE: 3 US 7510 Volvo Car USA, LLC 2022-11-16 2022-11-17 **FUNC GROUP:** FUNC DESC: 8321 Boot lid; tailgate Page 1 of 7

"Right first time in Time"

Attachment

File Name	File Size
TJI-520240-1_1_5_en-US (3).pdf	2.6335 MB

Rows beginning with * are modified

Note! If using a printed copy of this Technical Journal, first check for the latest online version.

DESCRIPTION:

Should a customer complain of intermittent tailgate operation, follow advice under service.

CSC Customer Symptom Codes

Code	Description
1K	Tailgate/trunk lid/Automatic opening/closing does not work

Vehicle Type

Туре	Eng	Eng Desc	Sales	Body	Gear	Steer	Model Year	Plant	Chassis range	Struc Week Range
225							2019-2099		0000001-9999999	201817-209952
227							2019-2099		0000001-9999999	201846-209952
235							2017-2099		0000001-99999999	201624-209952
236							2017-2099		0000001-99999999	201646-209952
246							2018-2099		0000001-99999999	201717-209952
256							2016-2099		0000001-9999999	201505-209952

Produced and printed in the USA and available as an electronic document. @ 2022 VOLVO CAR USA, LLC

Technical Journal 35459.1.1

SERVICE:

Valid for cars with FMDM (Foot Movement Detection Module).

Order a cable harness for the rear bumper and follow the attached instructions on how to modify the cable harness.

Mount an additional cable harness in the rear bumper.

Check wiring diagram in VIDA to identify the correct pins at connector for FMDM. There are different positions depending on car type.

Cable to order:		
XC90 32130266)	
* XC60 from 2017	W17 to 2019W19 Chassi 0000001 - 410173	31427914
* XC60 from 2019	W20 to 2099W52 Chassi 410174-999999	32130258
V90/V90CC/S90	32265569	
S60/V60/V60CC	31654283	

It's important to get clearance between the parking sensor cable and cable for the FMDM, approx. 100 mm.

Warranty claim info:

To get warranty claim accepted for a job described in this TJ, please use following data: VST OP number: 98756-2

VST Operation Number

VST Operation No.	Description
98756-2	Cover bumper rear wiring adjust acc. to TJ 35459

VEHICLE REPORT:

Yes, please submit a Vehicle Report if the service solution described in this TJ has no effect. Use concern area "Vehicle Report" and sub concern area "Support not needed", use function group 8321.

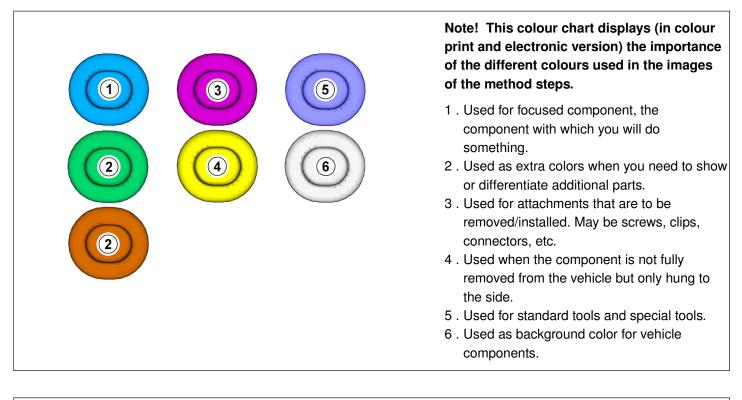
To view TJ attachment continue to next page. This TJ has one attachment.

vor		olvo Car Customer Service	TJ In	struction VCC	-520240-1
Title		Cover bumper rear	Pa	age	1(5)
Action		Product fix	Ol	peration number:	98756-2
Issue 1	Date 2020-1	Reason 2 First issue			

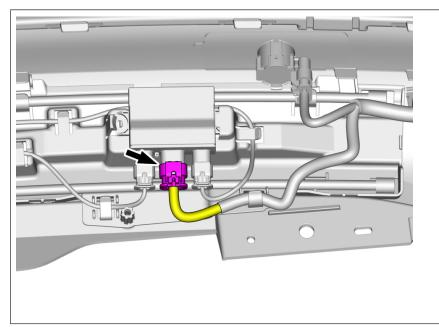
Affected vehicles

Model year	Model
2019 -	V60 (19-)
2019 -	V60 Cross Country (19-)
2017 -	V90 (17-)
2017 -	V90 Cross Country
2018 -	XC60 (18-)
2016 -	XC90 (16-)

Color symbols



Remove casing bumper rear, refer to: Removal, replacement and installation 8 - Body and interior 86 - Bumpers and mudflaps 861 - bumper with suspension and damping



Disconnect the connector. Fold the cable aside.

TJ Instruction VCC-520240-1



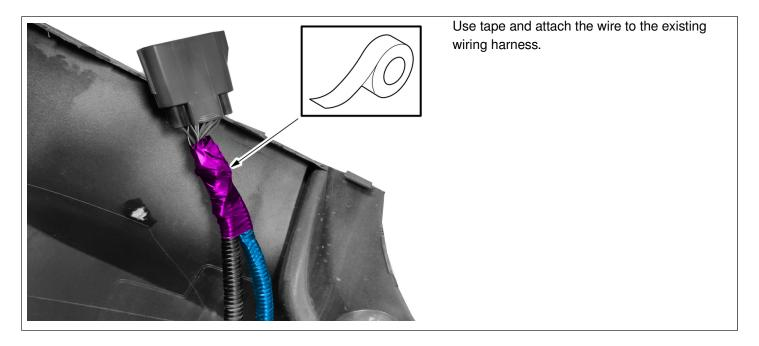
Locate and disconnect the FMDM wires using the wiring diagram.

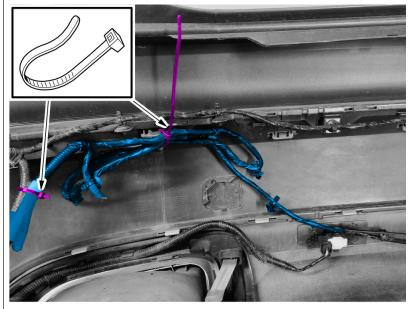
Connect the cable harness.

Page 3 (5)

TJ Instruction VCC-520240-1

Page 4 (5)

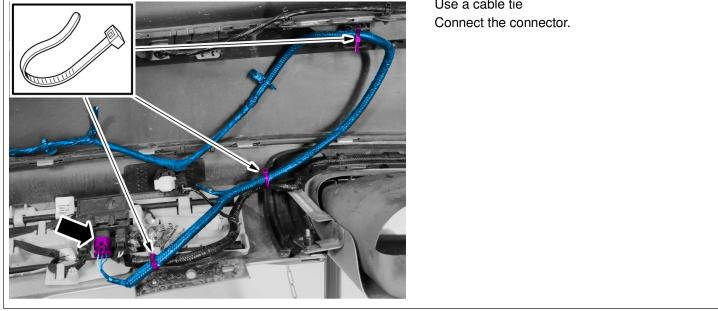




	Use a cable tie
Ner and	

TJ Instruction VCC-520240-1

Use a cable tie
Use a cable tie



Reinstall the removed parts in reverse order.