

SERVICE BULLETIN

Classification: Reference: Date:

EL19-011a NTB19-042a November 5, 2020

AEB WARNING LIGHT BLINKING

This bulletin has been amended. See AMENDMENT HISTORY on the last page.

Please discard previous versions of this bulletin.

APPLIED VEHICLES: 2019-2021Altima (L34) 2015-2020 Rogue (T32)

2017-2021 Armada (Y62) 2021 Rogue (T33)

2020-2021 Kicks (P15) 2016-2018 Rogue Hybrid (T32H) 2018-2021 LEAF (ZE1) 2017-2021 Rogue Sport (J11) 2016-2021 Maxima (A36) 2020-2021 Sentra (B18) 2015-2021 Murano (Z52) 2020-2021 Titan (A61) 2016 Murano Hybrid (Z52) 2020-2021 Versa (N18)

APPLIED SYSTEMS: Vehicles equipped with a lane camera (see Figure 1)

SERVICE INFORMATION

If the AEB warning light or or or of is blinking (but not illuminated steadily) or the customer states it is blinking, and there are no related DTCs, inspect the windshield.

A blinking AEB warning light may occur under the following conditions:

- When contamination or foreign material adhere to the lane camera viewing window on the windshield
- When driving while it is snowing or when frost forms on the lane camera viewing window on the windshield

When the lane camera viewing window on the windshield is temporarily fogged up

NOTE:

- If DTCs are present in any of the following related systems:
 - Laser/Radar.
 - ICC/ADAS, or
 - Lane Camera,

Refer to the related Electronic Service Manual (ESM) for diagnosis.

 Refer to the following pages for further information.


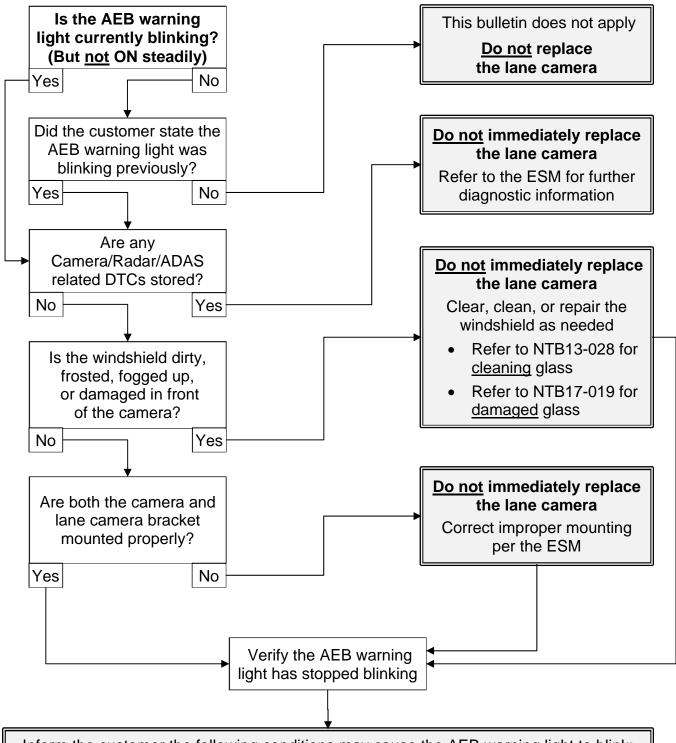


Figure 1

Nissan Bulletins are intended for use by qualified technicians, not 'do-it-yourselfers'. Qualified technicians are properly trained individuals who have the equipment, tools, safety instruction, and know-how to do a job properly and safely. **NOTE:** If you believe that a described condition may apply to a particular vehicle, DO NOT assume that it does. See your Nissan dealer to determine if this applies to your vehicle.

FLOW CHART



Inform the customer the following conditions may cause the AEB warning light to blink:

- When contamination or foreign material adhere to the lane camera viewing window on the windshield
- When driving while it is snowing or when frost forms on the lane camera viewing window on the windshield
- When the lane camera viewing window on the windshield is temporarily fogged up

Explain to the customer the difference between contamination detection and a malfunction.

2/3 NTB19-042a




Figure 2

AMENDMENT HISTORY

PUBLISHED DATE	REFERENCE	DESCRIPTION
May 22, 2019	NTB19-042	Original bulletin published
November 5, 2020	NTB19-042a	APPLIED VEHICLES updated

3/3 NTB19-042a