













Case Number: S2023000025

Release Date: 05/09/2020

Symptom/Vehicle Issue: Tonneau Cover Appearance

Discussion:

Some questions have come up on tonneau covers and how they should fit. Below are steps to improve appearance and fitment.

- 1. Are the front mounts of the tonneau cover properly attached and flush to the front of the bed? (Fig. 1)
- No Fully tighten the screws on both mounts to 20 Nm
- Yes Go to item 2
- 2. Are the rear brackets at the sides of the bed properly attached and flush? (Fig. 2)
- No Fully tighten the screws on both brackets to 5 Nm
- Yes Go to item 3
- 3. Are the panel pivot ends fully installed into the brackets and then pressed down to latch both sides of the panel? (Fig. 3)
- No Place the pivots into the brackets on both sides and press downward until you hear and audible click
- Yes Go to item 4

This document does not authorize warranty repairs. This communication documents a record of past experiences. STAR Online does not provide any conclusions about what is wrong with the vehicle. Rather, it captures all previous cases known that appear to be similar or related to the vehicle symptom / condition. You are the expert, and you are responsible for deciding on the appropriate course of action.

Contact STAR Center, or your Technical Assistance Center Via TechCONNECT or eCONTACT ticket if no solution is found















- 4. Is weekend warrior panel fully closed? (Fig. 4)
- No With the tailgate open, fully rotate the weekend warrior downward, then close tailgate.
- Yes Go to item 5
- 5. Are either the left or right side of the side seals winging up off the surface of the bed? (Fig. 5)
- No Go step 6
- Yes Go down across the edge of the cover and verify the seal is lying flat and not caught on the bedcap.
- 6. If all items in step 1-5 are verified and correct, yet the issue remains, replace the tonneau cover.
- If further assistance is needed take digital pictures of the issue and create a STAR Center Technical Assistance request.

NOTE: If tonneau cover assembly is rolled up against the cab for several days, it is normal that when initially unrolled, the tonneau may appear wavy until it has had time to normalize while in the fully closed position. See Fig 6

This document does not authorize warranty repairs. This communication documents a record of past experiences. STAR Online does not provide any conclusions about what is wrong with the vehicle. Rather, it captures all previous cases known that appear to be similar or related to the vehicle symptom / condition. You are the expert, and you are responsible for deciding on the appropriate course of action.

Contact STAR Center, or your Technical Assistance Center Via TechCONNECT or eCONTACT ticket if no solution is found
















Fig. 1



This document does not authorize warranty repairs. This communication documents a record of past experiences. STAR Online does not provide any conclusions about what is wrong with the vehicle. Rather, it captures all previous cases known that appear to be similar or related to the vehicle symptom / condition. You are the expert, and you are responsible for deciding on the appropriate course of action.

Contact STAR Center, or your Technical Assistance Center Via TechCONNECT or eCONTACT ticket if no solution is found




















This document does not authorize warranty repairs. This communication documents a record of past experiences. STAR Online does not provide any conclusions about what is wrong with the vehicle. Rather, it captures all previous cases known that appear to be similar or related to the vehicle symptom / condition. You are the expert, and you are responsible for deciding on the appropriate course of action.

Contact STAR Center, or your Technical Assistance Center Via TechCONNECT or eCONTACT ticket if no solution is found




















This document does not authorize warranty repairs. This communication documents a record of past experiences. STAR Online does not provide any conclusions about what is wrong with the vehicle. Rather, it captures all previous cases known that appear to be similar or related to the vehicle symptom / condition. You are the expert, and you are responsible for deciding on the appropriate course of action.

Contact STAR Center, or your Technical Assistance Center Via TechCONNECT or eCONTACT ticket if no solution is found