

CAUTION: All involved customers must be notified, all involved units must be corrected as per instruction herein.

February 12, 2019 Subject: Valve Train Covers Paint Peeling

No. **2019-4** 

MODEL YEAR	MODEL	ADMISSIBLE UNITS
2019	Spyder F3	Go to BOSSWeb/Warranty/Campaign Monitoring to know the quantity of units in your inventory impacted by this campaign

#### **IMPORTANT**

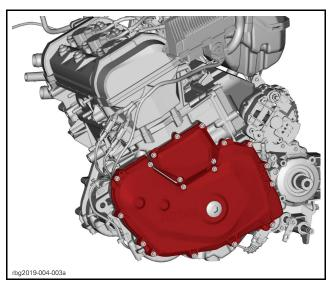
- When a vehicle comes in for service, always type the VIN in Knowledge Center to check for pending campaigns or alerts.
- When performing any work on a vehicle, it is good practice to connect it to BUDS2 to ensure that all needed updates are done.





#### **PROBLEM**

Valve train covers paint peeling on some vehicles.



### **SOLUTION**

Inspect vehicle for valve train covers paint defects.

Replace valve train covers if inspection reveals defects.

#### **PARTS REQUIRED**

Order parts through regular channel.

DESCRIPTION	PART NUMBER	QTY
Valve train upper cover	420210863	1
Gasket	420450040	1
Valve train lower cover	420210296	1
Gasket	420450010	1
Recommended oil as per SHOP MANUAL	-	100 ml (3.38 U.S. oz)

## **CORRECTIVE ACTION**

## Inspection

Clean the valve train covers using XPS ROADSTER WASH (P/N 219 701 703) to remove any grease or dust.

Apply a high adhesive tape such as *DUCT TAPE* on the valve train covers.

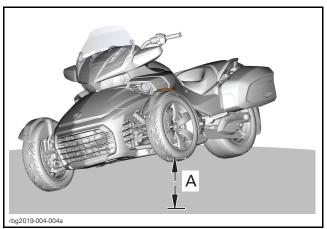
Remove the tape.

Inspect for paint discoloration or any paint peeling. If inspection does not reveal any defects, no other action is necessary.

If inspection reveals defects, perform the repair.

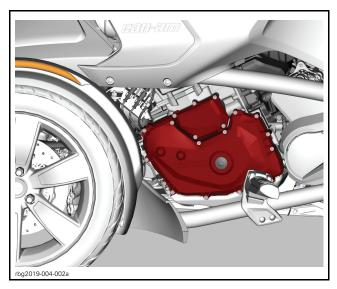
## Repair

Lift vehicle LH side from the ground in order to prevent oil spillage.



A. 25.4 cm (10 in)

Replace the valve train covers according to appropriate *SHOP MANUAL* procedure using new gaskets.



Return vehicle on the ground. Verify oil quantity and refill as necessary.

Start engine and make sure there is no leak.

#### **WARRANTY**

Submit a warranty claim using the following information.

NOTE: Please refer to VIN Search in the Knowledge Center to identify which of the 3 below campaigns applies to the vehicle

For claiming procedure, refer to the *DEALER/DISTRIBUTOR WARRANTY GUIDE*.

### **Inspection Only**

Spyder				
2019				
5 / 2019-4/ F3 ENGINE COVER INSPECTION				
*Action				
Repair				
0.3 hour				
April 30, 2022				

## **Repair of the Upper Cover**

	·			
Product Line	Spyder			
Unit Model Year	2019			
Campaign/Bulletin/ Description	6 / 2019-4 / F3 UPPER ENGINE COVER REPLACEMENT			
*Action				
Inspect	Repair			
Total Labor time paid	0.2 hour			

NOTE: A fix amount was included to cover the cost of oil refill.

# **Repair of the Lower Cover**

Spyder				
2019				
7 / 2019-4 / F3 LOWER ENGINE COVER REPLACEMENT				
*Action				
Repair				
0.3 hour				
April 30, 2022				

NOTE: A fix amount was included to cover the cost of oil refill.