VOLVO CAR SERVICE AND PARTS BUSINESS



# **Technical Journal**

# TITLE: Seat hard to push back, second row seat (7 seater)

REF NO:	ISSUING DEPARTMENT:	CAR MARKET:		
TJ32025.5.0	Technical Service	United States and Canada		
3 US 7	PARTNER:	ISSUE DATE:	STATUS DATE:	
	7510 Volvo Car USA	2019-09-26	2019-10-10	
FUNC GROUP: 8531	FUNC DESC: Rear seat, complete	Page	1 of 6	

## "Right first time in Time"

## Attachment

File Name	File Size		
2row seats manouvering EN.pdf	0.8565 MB		

## Vehicle Type

Туре	Eng	Eng Desc	Sales	Body	Gear	Steer	Model Year	Plant	Chassis range	Struc Week Range
256							2016-2017		0000561-0190600	201505-201717

## **CSC** Customer Symptom Codes

Code	Description
19	Seat folding, rear seat/Does not work/After use

## VST Operation Number

VST Operation Number	Description
98652-2	Second seat row, 1 seat adjust acc. to TJ32025

## **DTC** Diagnostic Trouble Codes

Rows beginning with \* are modified

Note! If using a printed copy of this Technical Journal, first check for the latest online version.

## Text

Produced and printed in the USA and available as an electronic document. © 2019 VOLVO CAR USA, LLC



#### **DESCRIPTION:**

\*CSC code changed.

In some cars one or more of the following may appear:

- Outer seat in 2nd row is hard to move back after entrance to 3rd row. *Page 1, 2 in attachment. (The new concept of rebound bracket kit: LH 31685140, RH 31685141.)*
- Backrest folds back too early (before seat is slided back). *Page 1 (The new concept of rebound bracket kit: LH 31685140, RH 31685141.)*
- Outer seat in 2nd row is hard to move or makes rattling noise over the rails. Page 3
- Gap closer gets stuck and breaks. Page 4

### **SERVICE:**

See attachment for explanation and action. These repairs can be done without removing the seat from the car.

\* The new concept of rebound bracket kit: LH 31685140, RH 31685141.

#### **VEHICLE REPORT:**

Yes, please submit a Vehicle Report if the service solution described in this TJ has no effect. Use concern area "Vehicle Report" and sub concern area "Support not needed", use function group 8531.

## To view TJ attachment continue to next page. This TJ has one attachment.

## 2:nd row in 7-seater: Hard to fold back backrest

## Issue:

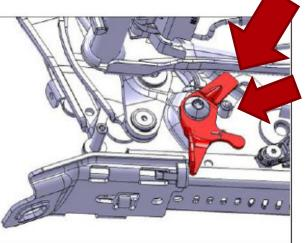
- Outer seat in 2:nd row is hard to move back after entrance to 3:rd row.
- Backrest folds back too early (before seat is slided back).

## **Reason:**


Stopping edge of rebound bracket wear against the stop screw. This wear prevents it from releasing.

## Solution:

- Replace the rebound bracket.
- New concept "knee lever" to be introduced.







## Issue:

Outer seat in 2:nd row is hard to move back after entrance to 3:rd row.

## Reason:

Lower part of rebound bracket stucks on screw head.

## Solution:

- Grind down the screw head.
- New concept with lower screw head.



VOLV

# VOLV

## Issue:

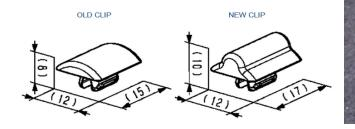
Outer seat in 2:nd row is hard to move or makes rattling noise over the rails.


## Reason:

Plastic stoppers for adjustment lever forward/backward too low.

## Solution:

Replace stoppers to new, higher model. No p/n change.





## Issue: 2:nd Row outer seat, 7 seater

Gap closer can get stuck and damaged when back rest is folded back. To avoid on current cars: <u>Always start from normal position</u> when seat are supposed to be <u>flat folded</u>. (Do not start from easy entry position.)





**Solution step 1** Current Gap closer will be redesigned.



Solution step 2 New concept under development.