Special Parts Collection - USA Code: 69V8



Subject

Driver & Front Passenger Seat-Mounted Side Airbags

Release Date

November 21, 2019

Revision Summary

Updated claiming and work instructions for wiring harness repairs.

Affected Vehicles

U.S.A.: Certain 2009 MY Volkswagen Tiguan

Check Campaigns/Actions screen in Elsa on the day of repair to verify that a VIN qualifies for repair under this action. Elsa is the <u>only</u> valid campaign inquiry & verification source.

- ✓ Campaign status must show "open."
- ✓ If Elsa shows other open action(s), inform your customer so that the work can also be completed at the same time the vehicle is in the workshop for this campaign.

69V8 Special Parts Collection Program

In coordination with the National Highway Traffic Safety Administration (NHTSA), Volkswagen is conducting a special parts collection program involving Takata driver and front passenger seat-mounted side airbags from selected 2009 MY Volkswagen Tiguan vehicles.

Under this program:

- 2,388 owners will be invited to participate. Owner notification will take place in October 2019 via first-class mail.
- All eligible vehicles showed the Special Parts Collection code 69V8 in ELSA on October 11, 2019.
- Only vehicles registered & located within the 48-contiguous United States may participate.
- The driver and passenger seat-mounted side airbags will be replaced free of charge by an authorized Volkswagen dealer.
- Time is of the essence. Once the required number of seat-mounted side airbags are collected, the program will end and no further replacements will be made.
- Return of removed airbags is <u>mandatory</u>. Claims are subject to cancellation if removed airbags are not returned or if they are improperly returned.

Parts Information

A supply of parts dedicated to this special program was sent to all PDCs prior to owner notification.

Parts Return

Removed airbags must be returned to the designated inspection facility. **DO NOT detonate** removed airbags prior to return. Airbags MUST be returned in their <u>as removed from vehicle condition</u>.

Requests for removed airbags will be available in the Warranty Parts Portal (WPP) once the claim has reached approved status in SAGA. Use the Warranty Parts Portal to obtain the FedEx shipping label and required hazardous material documentation.

Additional Information

Please alert everyone in your dealership about this action, including Sales, Service, Parts and Accounting personnel. Contact Warranty if you have any questions.

lovember 2019 REVISED 69V8 Page 1 of 8

Claim Entry Instructions

Due to the special circumstance of this project <u>two claims are required</u>. A claim must be entered for each criteria.

After this action has been completed, please enter a claim as soon as possible using the directions below. Attach the ELSA screen print showing this action open on the day of repair to the repair order.

				of repair to the repair order.		
Service Number	69V8					
Damage Code	0099					
Parts Vendor Code	wwo					
Claim Type	7 10					
Causal Indicator	Criteria I.D. 01: Mark driver seat-mounted side airbag as causal part*					
	Criteria I.D. 02: Mark front passenger seat-mounted side airbag as causal part*					
Vehicle Wash/Loaner	Do not claim wash/loaner under this program					
Criteria I.D.	01 (First Required Claim)					
	Replace driver seat-mounted side airbag					
	Labor operation: 6958 23 99 190 T.U.					
	Quantity 1.00 1.00 Up to 4 Up to 16	Part Number 5N0880241K N 90791201 N 0209022 N 0152612		Description Driver Seat Mounted Side Airbag* Bolt for Airbag Cable Ties Upholstery Clamp		
	-AND (only if necessary)-					
	Install new airbag connector housing with new wires					
	Labor operation:	6958 49 99	70 T.U.			
	Quantity 1.00 1.00 0.50 3.00	Part Number 8J0972576 000979035EA 000979035EC 000979940		Description Connector Housing Wires (gold plated) Wires (silver plated) Butt Connector		
Criteria I.D.	02 (Second Required Claim)					
	Replace front passenger seat-mounted side airbag					
	Labor operation:	6959 24 99	190 T.U.			
	Quantity 1.00 1.00 Up to 5 Up to 16	Part Number 5N0880242L N 90791201 N 0209022 N 0152612		Description Passenger Seat Mounted Side Airbag* Bolt for Airbag Cable Ties Upholstery Clamp		
	-AND (only if necessary)-					
	Install new airbag	Install new airbag connector housing with new wires				
	Labor operation:	6958 49 99	70 T.U.			
	Quantity 1.00 1.00 0.50 3.00	Part Number 8J0972576 000979035EA 000979035EC 000979940		Description Connector Housing Wires (gold plated) Wires (silver plated) Butt Connector		

The information in this document is intended for use only by skilled technicians who have the proper tools, equipment and training to correctly and safely maintain your vehicle. These procedures are not intended to be attempted by "do-it-yourselfers," and you should not assume this document applies to your vehicle, or that your vehicle has the condition described. To determine whether this information applies, contact an authorized Volkswagen dealer. ©2019 Volkswagen Group of America, Inc. All Rights Reserved.

November 2019 REVISED 69V8 Page 2 of 8

Customer Letter Example (USA)

<MONTH YEAR>

<CUSTOMER NAME>

<CUSTOMER ADDRESS>

<CUSTOMER CITY STATE ZIPCODE>

This notice applies to your vehicle: <VIN>

Subject: Special Parts Collection 69V8

Driver & Front Passenger Seat-Mounted Side Impact Airbags

Certain 2009 Model Year Volkswagen Tiguan

Dear Volkswagen Owner,

In coordination with the United States Department of Transportation's National Highway Traffic Safety Administration (NHTSA), Volkswagen is conducting a special airbag parts collection program. Our records show that you are the owner of a vehicle that has been selected to participate in this program.

This is not a recall but, as explained below, we are doing this as part of a safety & quality assurance initiative.

SPECIAL PARTS COLLECTION PROGRAM

- Volkswagen has pre-selected your vehicle to analyze driver and front passenger seat-mounted side airbags. Under this
 program, we would like to replace these airbags in your vehicle with new parts FREE of charge.
- The driver & front passenger seat-mounted side airbags in your vehicle are <u>not</u> recalled. Volkswagen will analyze these
 airbags out of an abundance of caution. This important activity is being proactively undertaken by Volkswagen in
 coordination with the NHTSA.
- Only vehicles registered/located within the 48-contiguous United States are eligible for this program.

HOW TO PARTICIPATE - WHAT YOU CAN DO

- If you would like to have the driver and front passenger seat-mounted side airbags in your 2009 MY Volkswagen Tiguan replaced under this program, please contact an authorized Volkswagen dealer at your earliest convenience. To set up an appointment online, please visit www.vw.com/find-a-dealer.
- Airbag replacement will take about four (4) hours to complete. Please keep in mind that your dealer may need additional time for the preparation of the replacement, as well as to accommodate their daily workshop schedule.

If you should have any questions about this communication, please reach out to us using your preferred method of communication at www.vw.com/contact or by calling us at 800-893-5298.

Sincerely,

Volkswagen Customer Protection

Time is of the essence. Volkswagen has a specific number of airbags to collect under this program. Once this goal is reached, the program will end and no more replacements will be made. If you were previously notified about this program, please let this serve as a reminder that the program is ongoing.

November 2019 REVISED 69V8 Page 3 of 8

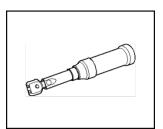
Required Parts

<u>Criteria</u>	<u>Quantity</u>	Part Number	Part Description
01	1	5N0 880 241 K	Driver Side Airbag
02	1	5N0 880 242 L	Passenger Side Airbag
All	1 per seat	N 907 912 01	Bolt for Air Bag
All	Up to 16 per seat	N 015 261 2	Upholstery Clamp
All	Up to 9 per vehicle	N 020 90 22	Cable Tie

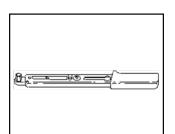
U NOTE

The specified part numbers reflect the status at the start of this action. Interim updates made in ETKA can cause a listed part number to become unavailable. In this case, the new part number specified in ETKA should be used.

Required Tools



VAG1783 - Torque wrench 2-10 Nm (or equivalent)



VAG1331 - Torque Wrench 5-50 Nm (or equivalent)



VAS6136 – Seat Repair Fixture



VAS6095A – Engine and Gearbox Bracket



VAS6281 – Airbag Lockout Adapter



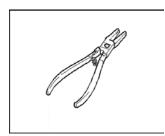
VAS6282 – Airbag Lockout Adapter



3399 - Assembly Tool (or equivalent)



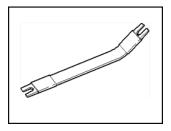
T10236-1 – Window Release Tool (or equivalent)



VAG1634 - Upholstery Clip Pliers (or equivalent)



VAS871 001 – Universal Vehicle Protector (or equivalent)



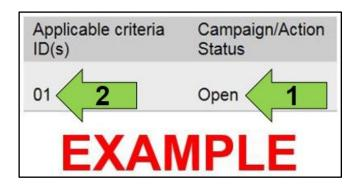
80-200 - Pry Lever



P/N 1S0 881 451 - Slide

Repair Instruction

Section A - Check for Previous Repair



• Enter the VIN in Elsa and proceed to the "Campaign/Action" screen.

i TIP

On the date of repair, print this screen and keep a copy with the repair order.

- Confirm the Campaign/Action is open <arrow 1>. If the status is closed, no further work is required.
- Note the Applicable Criteria ID <arrow 2> for use in determining the correct work to be done and corresponding parts associated.
- All Safety Recalls MUST be completed before starting this Campaign.

Proceed to Section B

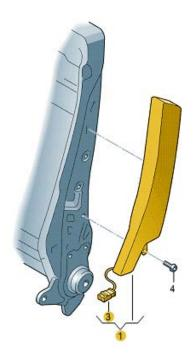
November 2019 REVISED 69V8 Page 5 of 8

The repair information in this document is intended for use only by skilled technicians who have the proper tools, equipment and training to correctly and safely maintain your vehicle. These procedures are not intended to be attempted by "do-it-yourselfers," and you should not assume this document applies to your vehicle, or that your vehicle has the condition described. To determine whether this information applies, contact an authorized Volkswagen dealer. ©2019 Volkswagen Group of America, Inc. All Rights Reserved.

Section B - Repair Procedure


U NOTE

- Damages resulting from improper repair or failure to follow these work instructions are the dealer's responsibility and are not eligible for reimbursement under this action.
- Diagnosis and repair of pre-existing conditions in the vehicle are not covered under this action.
- When working during extreme temperatures, it is recommended that the vehicle be allowed to acclimate inside the shop to avoid temperature-related component damage/breakage.



- Replace both the driver and front passenger seat-mounted side airbag.
- See ELSA Repair Manual: Repair manual > Body > Body Interior > 69 Passenger Protection, Airbags, Seat Belts > Airbag > 69 Passenger Protection, Airbags, Seat Belts

November 2019 REVISED 69V8 Page 6 of 8



① NOTE

The new side airbag may come with an incorrect connector housing and with female pins instead of male pins.

- If necessary, install new connector housing with new pins.
- Butt connectors must be staggered.
- Gold plated terminals must be replaced with gold plated terminals.
- Silver plated terminals must be replaced with silver plated terminals.
- DO NOT mix silver and gold plated terminals.
- Original harness length must be maintained.
- Ensure the wire orientation is maintained from the old to the new connector housing.
- For more information, see ELSA Repair Manual: Repair Manual > Electrical System > Electrical Equipment General Information > 97 Wiring > Wiring Harness and Connector Repairs > Wiring Harnesses, Repairing

Part Number	Part Description
8J0.972.576	Connector Housing
000.979.035.EA	Wires (gold plated)
000.979.035.EC	Wires (silver plated)
000.979.940	Butt Connector

Proceed to Section C.

November 2019 REVISED 69V8 Page 7 of 8

Section C - MANDATORY Parts Return Information

A IMPORTANT

DO NOT detonate the airbag prior to return. Airbags are to be returned in-tact and left in their as-removed state.

- All side airbags replaced under Action 69V8 must be returned to the designated inspection facility. Requests for all side airbags will be available in the Warranty Parts Portal (WPP) once the claim has reached Approved status in SAGA.
- Side airbags not returned or improperly returned are subject to claim cancellation.
- Action 69V8 claims will be cancelled in SAGA in the event the side airbags requested for return through the WPP are not received or in-transit with FedEx by the request expiration date.
- Use the Warranty Parts Portal to obtain the FedEx shipping label and required hazardous material documentation.

November 2019 REVISED 69V8 Page 8 of 8