

## **Service Bulletin**

# INFORMATION

#### Subject: Information on Antenna COAX Repair Kit Availability

#### This Bulletin replaces PI0572C. Please discard PI0572C.

Brand:	Model:	Model Year:		VIN:		Engine	Transmission:
		from	to	from	to	Engine:	Transmission.
Buick Cadillac Chevrolet GMC	GM Passenger Cars and Trucks	2006	2017			All	All

Involved Region or Country North America and N.A. Export Regions

### **Repair Kit Availability**

Important: These kits are to be used for antenna coax cables ONLY. They should not be used for any camera coax cable repairs because the connector ends are not sealed and could cause corrosion.


GM has implemented a new service strategy that uses a set of universal coaxial repair kits to service vehicle antenna. This applies to cable used for high frequency signals, such as cellular (OnStar®), satellite radio (XM) and GPS (navigation) as well as the AM/FM signal.

There are eight individual kits. Any given repair may require the use of **one or more** kits. OEM replacement cables should be used when the exact cable is available and replaceable. In other cases where they are not readily available or replaceable, it is acceptable to use the service cables below to complete repairs.

#### **COAX Cable Kits**

The following eight kits are available for service:


(1) — Communication Interface (OnStar®) Module Antenna Cable Kit (part number 13581174)



2706799

Consists of four different RG58LL cables in lengths of 18 inches (A), 3.5 feet (B), 5 feet (C) and 7 feet (D). This kit is used to replace the cables for carrying a cellular signal or a combined cellular and GPS signal. It is also referred to as the long run cellular kit.

(2) — Digital Radio (XM) and Vehicle Locator (GPS) Antenna Coaxial Cable Kit (part number 13581173)



2706807

Consists of three different RG174 cables in lengths of 3.5 feet (A), 5 feet (B) and 7 feet (C) and is used to replace RG316 or RG174 satellite radio and GPS cables. It is also referred to as the long run XM/GPS kit.

(3) — Digital Radio (XM), Mobile Telephone (OnStar) and Vehicle Locator (GPS) Antenna Coaxial Cable Kit (part number 19119056)



2706814

Consists of many different connectors, housings and jumpers to mate into the connector housings. This kit may be used by itself to repair a connector or in conjunction with the long run kits to change the connector ends. It is also referred to as the connections kit. (4) — Digital Radio (XM), Mobile Telephone (OnStar) and Vehicle Locator (GPS) Antenna Cable (part number 13581153)



4887305

Consists of one 90 degree adapter cable to be used with any of the long length cable kits. Available individually and also as part of the Antenna Coaxial Cable Kit above (part number 19119056).

(5) — Communication Interface (OnStar) Module Antenna Cable Kit (part number 22803854)



2706816

Consists of a 4-inch jumper for the mini-UHF connector that was used on several OnStar modules before the 2011 model year.

### (6) — AM/FM Radio Antenna Cable Kit (part number 13593919)




4887306

Consists of three different RG59 cables in lengths of 3.5 feet (1), 5 feet (2), and 7 feet (3). This kit is used to replace the cables for carrying an AM/FM signal. These cables are used to connect between the radio and any AM/FM antenna (mast, glass antenna amplifier, glass antenna module, or roof mounted antenna base).


(7) — AM/FM/XM Connector Antenna Jumper with Dual Connector (part number 13593920)



Service Jumper Contents




Factory Antenna and Coax Connected



4887310

Factory Antenna Disconnected and Service Jumper Net to It



4887311

Factory Antenna with Service Jumper Plugged In

Consists of one 4 inch universal antenna connector adaptor and a universal dual connector body. Typical application is to connect a single AM/FM coax cable to an existing dual connector at the antenna. Re-use the factory dual connector body, or use the water blue universal connector body if the original is not serviceable.

#### (8) — AM/FM Radio Antenna Jumper Cable with Tyco Right-Angle Connector (part number 13594431)



4887312

Consists of one 90 degree adapter cable to be used with any of the long length cable kits. Typically used on 2006 – 2010 radios as well as all Acadia, Captiva,

Enclave, Express, Savana, and Traverse models with radio RPOs UG4, UGU, UUI, UHU, UJL, UGY, UGX, UI6, UI4, UUI, UI2, UI5, UI7, or UI8. This may be used on additional models as well as long as the connection is the same.

#### **COAX Cable Service Strategy**

With this cable kit strategy, it is not necessary to remove old or bad coaxial cable from the vehicle. Using the long run kits, a new service cable should be routed in the vehicle from point A to point B. The cables should be secured with a combination of tie straps, electrical tape, and/or clips with foam or felt tape placed around the cable to prevent possible rattles.

It may be necessary to combine various lengths of cables to create the needed length. If there is extra cable, it can be coiled around itself, but be sure not to bend the cables more than a 2 inch radius or damage could occur.

By design, the cables have 1-way universal connectors on each end. If a different end is needed, use a jumper to connect from the 1-way connector on the service cable to the proper connector.

If an in-vehicle connector is damaged, it may be possible to replace it with a new service connector housing from one of the available service kits. Kits will have mostly non-keyed water blue connectors for 1-way and 2-way styles. The 3-way connectors are color coded. In some cases, it will not be possible to replace only a connector. For these cases, run a long run cable and bypass the non-replaceable connector.

#### **Parts Information**

Part Number	Description		
13581174	Communication Interface Module Antenna Cable Kit		
13581173	Digital Radio and Vehicle Locator Antenna Coaxial Cable Kit		
19119056	Digital Radio and Mobile Telephone and Vehicle Locator Antenna Coaxial Cable Kit		
13581153	Digital Radio (XM), Mobile Telephone (OnStar), and Vehicle Locator (GPS) Antenna Cable		
22803854	Communication Interface Module Antenna Cable Kit		
13593919	AM/FM Radio Antenna Cable Kit		
13593920	AM/FM/XM Connector Antenna Jumper with Dual Connector		
13594431	AM/FM Radio Antenna Jumper Cable with Tyco Right-Angle Connector		

Version	3	
Modified	Released November 3, 2017	
	November 17, 2017 – Updated Coax Cable Kit #6 Information.	
	January 29, 2019 – Removed 2018 Model Year Vehicles, added the word Antenna to the Subject and added an Important statement to the Repair Kit Availability section.	

GM bulletins are intended for use by professional technicians, NOT a "<u>do-it-yourselfer</u>". They are written to inform these technicians of conditions that may occur on some vehicles, or to provide information that could assist in the proper service of a vehicle. Properly trained technicians have the equipment, tools, safety instructions, and know-how to do a job properly and safely. If a condition is described, <u>DO NOT</u> assume that the bulletin applies to your vehicle, or that your vehicle will have that condition. See your GM dealer for information on whether your vehicle may benefit from the information.



WE SUPPORT VOLUNTARY TECHNICIAN CERTIFICATION