# **Service Alert**

Mazda North American Operations Irvine, CA 92618-2922



Subject:

MAZDA CONNECT REBOOT OR BLANK SCREEN

Service Alert No.: SA-006/19

Last Issued: 02/04/2019

# **BULLETIN NOTES**

This Service Alert supersedes previously issued Service Alert(s) listed below. The changes are noted below in Red.

Previously Issued Service Alert(s):	Date(s) Issued
SA-047/18	11/06/2018 and 12/17/2018

# **APPLICABLE MODEL(S)/VINS**

2014-2018 Mazda3 2016-2018 Mazda6 2016-2019 CX-3 2016-2019 CX-5 2016-2019 CX-9 2016-2019 MX-5

# **DESCRIPTION**

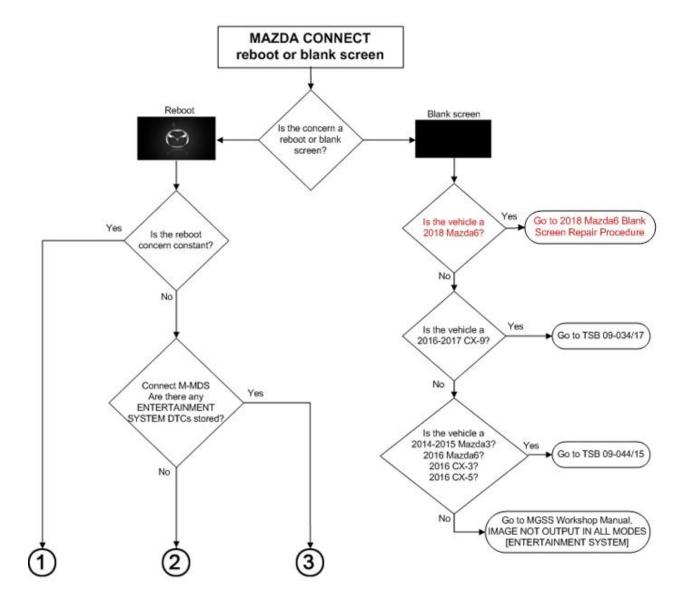
Some customers may complain about a MAZDA CONNECT system reboot or blank screen. Use the flowchart below to repair the vehicle.

Page **1** of **9** 

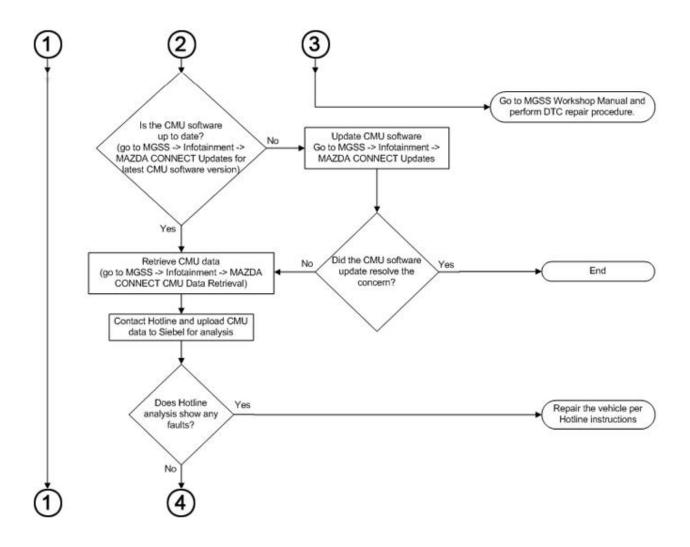
**Service Alert No.:** SA-006/19 **Last Issued:** 02/04/2019

#### REPAIR PROCEDURE

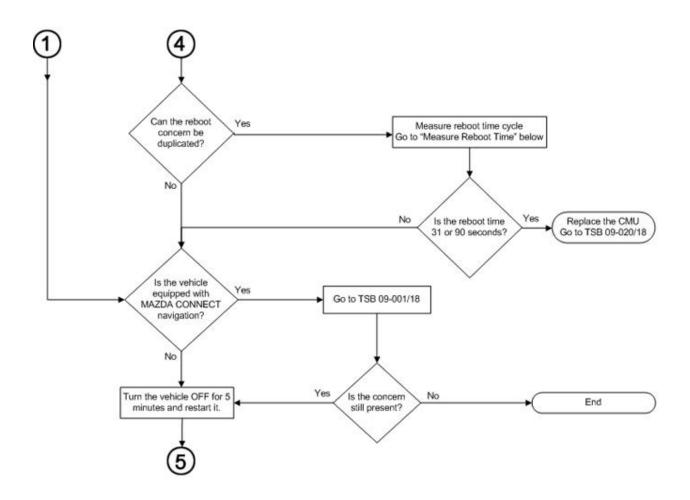
### **Flowchart**



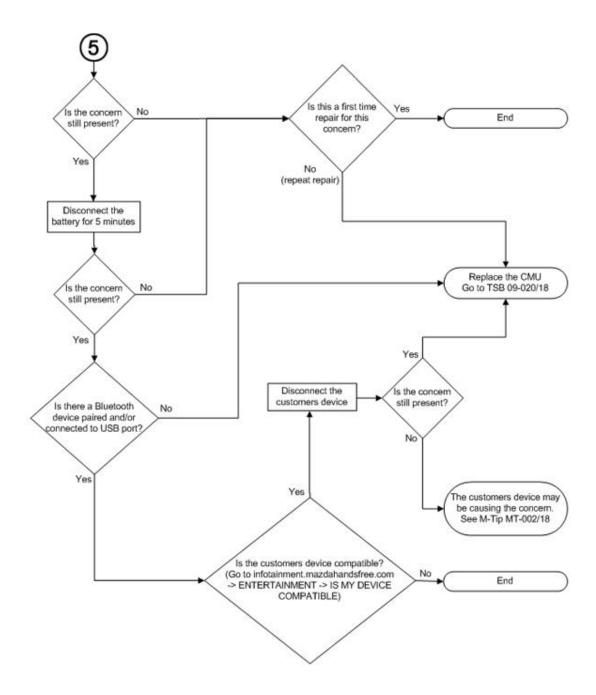
### Page **2** of **9**



### Page 3 of 9



### Page **4** of **9**



### Page **5** of **9**

 Service Alert No.: SA-006/19
 Last Issued: 02/04/2019

#### Flowchart Links

- 09-034/17 CENTER DISPLAY TURNS BLACK WHILE DRIVING
- 09-044/15 MAZDA CONNECT SHUTS DOWN AND DOES NOT REBOOT
- Latest CMU software version
- Update CMU software
- Retrieve CMU data
- Measure reboot time
- 09-020/18 CONNECTIVITY MASTER UNIT / HANDS-FREE BLUETOOTH MODULE / TEXT MESSAGING TROUBLESHOOTING PROCEDURE
- 09-001/18 MAZDA CONNECT REBOOTS OR SCREEN TURNS BLACK
- MT-002/18 MAZDA CONNECT AUDIO SOURCE AHA / PANDORA / STITCHER / BLUETOOTH®
   IMPROPER OPERATION WHEN CONNECTED TO USB PORT
- Device compatibility
- 2018 Mazda6 Blank Screen Repair Procedure

Page 6 of 9

Service Alert No.: SA-006/19 Last Issued: 02/04/2019

## **Measure Reboot Time**

Start your stopwatch (or phone stopwatch app) the instant the Mazda logo appears. It may disappear for a second and reappear, do not stop your stopwatch yet.



The HOME screen will appear, do not stop your stopwatch yet.



As soon as the screen goes blank, stop your stopwatch. This is the reboot time. If possible, repeat 2-3 times to get an accurate time to ensure correct diagnosis.



Page **7** of **9** 

 Service Alert No.: SA-006/19
 Last Issued: 02/04/2019

 Service Alert No.: SA-006/19
 Last Issued: 02/04/2019

#### 2018 Mazda6 Blank Screen Repair Procedure

- 1. Verify customer concern.
- 2. Are there DTCs stored for the Connectivity Master Unit (CMU)?
  - Yes Diagnose DTCs per MGSS online instructions.
  - No Proceed to next step.
- 3. Retrieve CMU data.
- 4. Contact hotline.
- 5. Upload CMU data to Siebel.
- 6. Repair the vehicle per hotline instructions.
- 7. Verify repair.

Page **9** of **9**