

Model(s)	Years(s)	Eng. Code(s)	Trans. Code(s)	VIN Range From	VIN Range To
Beetle, Beetle Convertible, Jetta, CC, Tiguan, Passat	2016	All	All	All	AII

Condition

91 15 12 December 9, 2015 **2042343** Supersedes V911510 dated November 19, 2015 to remove redundant procedural step.

MIB2 PQ Discover Media and MIB2 PQ Composition Media Radio Malfunctions



This bulletin only applies to vehicles equipped with PR code(s) 7UQ or I7B.

In addition to the symptoms listed below, this programming update proactively improves various other radio characteristics.

The customer may report one or more of the following symptoms:

Infotainment system freezes or reboots

Infotainment system turns off at random

Navigation system malfunctions or is inoperative

Navigation announcements speak in German

Adjustment of subwoofer settings sporadically unavailable in setup menu

Sirius radio issues

Compass display in instrument cluster is erratic or malfunctions

Crackling or static noise from speakers

Park pilot is inoperative or unavailable

Automatic clock update for Daylight Savings Time malfunctions

Abnormal sound output and/or delayed sound output from speakers

Android Auto malfunctions or is inoperative



This technical bulletin must be read in its entirety before attempting the software update.



Technical Background

This procedure resolves the concern(s) specified above by updating the MIB2 PQ radio software to the latest level **0245**.

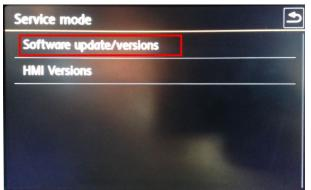
Production Solution

Not applicable.

Service

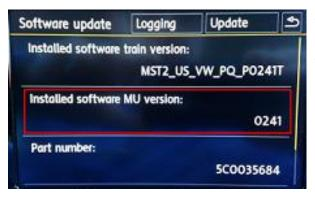
Software Update Procedure

- Connect Midtronics InCharge 940 (INC 940) or GRX3000VAS Tester/Charger to the vehicle's battery.
- Switch the ignition to the ON position.
- · Switch ON the radio.
- Check the Software Version by pressing and holding "Menu" button for 10 seconds to enter Service Mode.



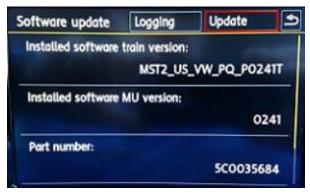
• Select "Software update/versions" on the touch screen menu.





- If the current "Installed SW MU Version" is lower than 0245, proceed with this Technical Bulletin.
- If the current "Installed SW MU Version" is greater than or equal to 0245, this work procedure does not apply.

- Insert the applicable software update SD card into the SD card reader on the face of the radio display.
- Allow the data on the SD card to load.



• Press "Update" on the touch screen menu.

- Press "SD Card" on the touch screen menu.
- Press "MST2_US_VW_PQ_P0245T (0245-2)" on the touch screen menu.



- Press "Next" on the touch screen menu.
- The update will now take place.





The radio may reboot one or more times during the update process. This is normal and not indicative of a malfunction.



- This screen will be displayed once the update process is complete.
- Press the back arrow key on the touch screen display to return to the main menu.

- The update process is now complete.
- Remove the SD card from the SD card reader and store it in a suitable location.



Warranty

To determine if thi Procedures Manua		dure is co	overed under Warı	ranty, always refer	to the W	arranty P	olicies and	
Model(s)	Year(s)		Eng. Code(s)	Trans. Code(s)	VIN Range From		VIN Range To	
Beetle Sedan, Beetle Cabrio, Jetta, CC, Tiguan, Passat	2016		All	All	All		All	
		I	SAGA	Coding				
Claim Type:	Use applicable Claim			ype ¹⁾				
Service Number:		Damage Code		HST		Damage Location (Depends on Service No.)		
9130		0039		-		oplicable when ed in Elsa (L/R)		
Parts Manufacturer			Beetle Cabrio, Be Jetta, CC, Tiguan	YD5 ²⁾				
Labor Operation ³⁾ : Update programming			91302599 = 40 TU					
Labor Operation 3): Charge Battery			27068950 = 10 TU					
Causal Part: Select Labor Operation			n	91302599				
Diagnostic Time ⁴⁾								
GFF Time expenditure			01500000 = 00 TU max.		NO			
Road Test		01210002 = 00 TU 01210004 = 00 TU		NO				
Technical Diagnosis			01320000 = 00 TU max.		NO			
Claim Comment: I	nput "As	s per Tec	hnical Bulletin 204	12343" in commen	t section	of Warra	nty Claim.	



- 1) Vehicle may be outside any Warranty in which case this Technical Bulletin is informational only
- 2) Code per warranty vendor code policy.
- 3) Labor Time Units (TUs) are subject to change with ELSA updates.
- 4) Documentation required per Warranty Policies and Procedures Manual.

Required Parts and Tools

No special tools required.

Tool Description	Tool No:			
Midtronics Battery Tester/Charger	InCharge 940 (INC-940)			
	or			
	GRX3000VAS			
	VAS 6150/X & VAS 6160/X with			
VAS Diagnostic Tool	ODIS Service with: current online updates			
SD Card: MY 2016 Beetle Sedan, Beetle Cabrio, Jetta, CC, Tiguan, Passat	SW0245UD			



Additional copies of the SD card may be ordered from Volkswagen Technical Literature Ordering Center at www.vw.techliterature.com.

Additional Information

All part and service references provided in this Technical Bulletin are subject to change and/or removal. Always check with your Parts Dept. and Repair Manuals for the latest information.