Service Bulletin

Mazda North American Operations Irvine, CA 92618-2922



© 2014 Mazda Motor of America, Inc.

Subject: Bulletin No: 09-014/14

Last Issued: 02/25/2014

BULLETIN NOTE

- This bulletin supersedes the previous bulletin 09-026/11 issued on 10/5/11. The APPLICABLE MODEL(S)/ VINS, REPAIR PROCEDURE, PARTS and WARRANTY INFORMATION have been revised.
- Changes are noted below beside the change bar in Red.

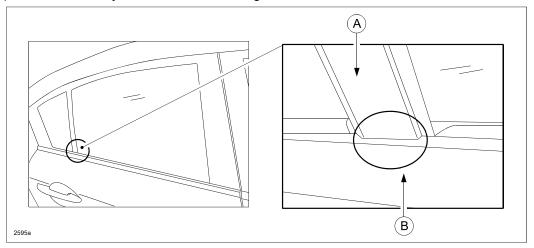
RUST ON BOTTOM OF REAR DOOR GLASS GUIDE

APPLICABLE MODEL(S)/VINS

2010-2013 Mazda3 (including Mazdaspeed3)

DESCRIPTION

Some vehicles may exhibit rust on the bottom of the rear door glass guide (A) from contact with the rear beltline molding (B). This is caused by a vibration while driving.



Customers having this concern should have their vehicle repaired using the following repair procedure.

Bulletin No: 09-014/14	Last Issued: 02/25/2014
© 2014 Mazda Motor of America, Inc.	

REPAIR PROCEDURE

- 1. Verify customer concern.
- 2. Depending on the VIN, follow the procedure for the vehicles Type A or Type B.

Spec.	Vehicles Type A	Vehicles Type B
JM1BL*****	JM1BL***** 100001-445190	

NOTE: If a vehicle of Type A has already been reworked according to previous TSB 09-026/11 (10/5/11), perform repair for Type B vehicles.

3. Verify repair.

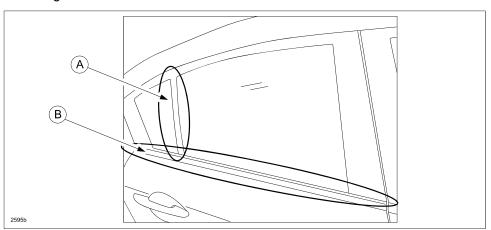
Vehicles Type A

At the affected side(s), replace both the the rear door glass guide assembly and the rear beltline molding with modified ones. Refer to MS3 online instructions or Workshop Manual section 09-12 REAR DOOR QUARTER GLASS REMOVAL/INSTALLATION and 09-16 REAR BELTLINE MOLDING REMOVAL/INSTALLATION.

Vehicles Type B

At the affected side(s), replace the rear door glass guide assembly (C) with a modified one. Refer to MS3 online instructions or Workshop Manual section 09-12 REAR DOOR QUARTER GLASS REMOVAL/INSTALLATION.

- A: Rear door glass guide
- B: Rear beltline molding

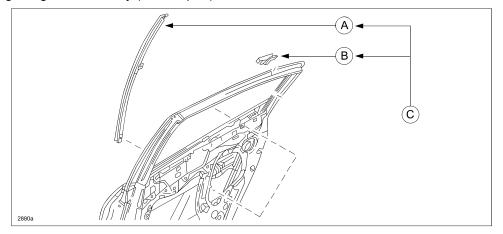


Bulletin No: 09-014/14	Last Issued: 02/25/2014
© 2014 Mazda Motor of America, Inc.	

A: Rear door glass guide (film is attached)

B: Protector (current part)

C: Rear door glass guide assembly (service part)



PART(S) INFORMATION

Part Number	Description	Qty.			Notes	
BBM4-50-660 F	Rear beltline molding	1	Right	4SD	Improvement is incorporated from	Vehicles Type A
BBN9-50-660F				5HB	the part number with suffix E.	Type A
BBM4-50-670F		1	Left	4SD	WILLI SULLX E.	
BBN9-50-670F				5HB		
BBY4-72-610	*.	1	Right	4SD	*: Service part (a	Vehicles
BBY9-72-610A	Rear door glass guide assembly			5HB	film is attached)	Type A and B
BBY4-73-610		1	Left	4SD		
BBY9-73-610A				5HB		

Bulletin No: 09-014/14	Last Issued: 02/25/2014
© 2014 Mazda Motor of America, Inc.	

WARRANTY INFORMATION

NOTE:

- This warranty information applies only to verified customer complaints on vehicles eligible for warranty repair.
- This repair will be covered under Mazda's New Vehicle Limited Warranty term.
- Additional diagnostic time cannot be claimed for this repair.

Warranty Type	А
Symptom Code	90
Damage Code	97
Part Number Main Cause	BBY4-72-610, BBY9-72-610A, BBY4-73-610, or BBY9-73-610A
Quantity	1
Operation Number / Labor Hours:	XXG34ARX / 0.4 Hrs. (One side) XXG34BRX / 0.6 Hrs. (Both sides)

NOTE: For vehicles Type A, claim rear beltline molding (BBM4-50-6*0F / BBN9-50-6*0F) as a related part.