

Service Bulletin

PRELIMINARY INFORMATION

Subject: Accessory Fog Lamp Kit Inoperative

Models: 2014-2015 Chevrolet Equinox Equipped with RPO SSD

This PI has been revised to update Warranty Information. Please discard PI1264.

Condition/Concern

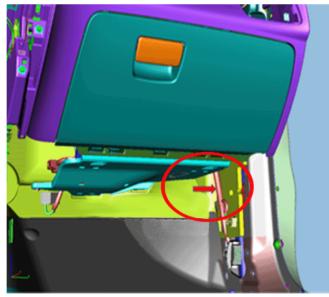
Technicians may notice that the accessory fog lamp kit (Part # 23206779) is inoperative after installation. This may be caused by a missing circuit in the IP harness.

Recommendation/Instructions

Technicians should add the missing circuit following the steps below.

Read all instructions before performing procedure.

- 1. If the Accessory Fog Lamp Kit is not functioning as intended, the probable cause is a missing circuit in the I/P Harness.
- 2. Check to see if circuit is missing in one of two ways:

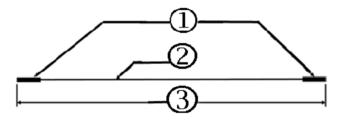


3942259

- 2.1. Visually inspect the I/P Harness part number tag on the Harness per below (I/P harness part number tag located between ground 207 and body inline connector):
 - 2014 MY Harness Part Numbers # 23164353; 23164354 and 23181681 requires an added circuit.
 - 2015 MY Harness Part Numbers # 23235768; 23235769 and 23235770 requires an added circuit.



2.2. Visually inspect the I/P Harness BCM Connector 19151262 Cavity 14.



Legend

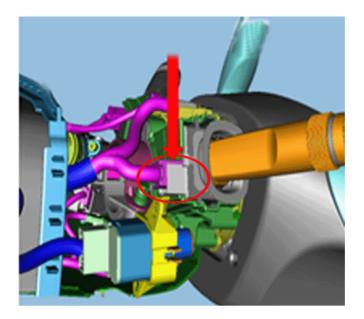
- (1) JST Terminal: SNAC3–A031T-M0.64. Crimp and solder terminal to wire
- (2) 0.80 (18 ga) TXL
- (3) 1000.0 mm (39.4 in)

3. If circuit 192 is missing, create the above circuit.

- Wire size can be from 0.35 to recommended 0.80.
- Wire insulation type can be TWP or recommended TXL.

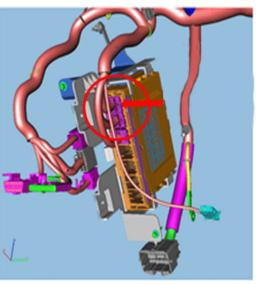
3942260

3942263



3942265

4. Install one end of the manufactured circuit into I/P Harness Multifunction Stalk SW Connector X1 (19167197) Cavity 1.



3942267

- 5. Install other end of the manufactured circuit into I/P Harness BCM Connector X1 (19151262) Cavity 14.
- 6. Attach the single wire with cloth tape to the main bundle.
- 7. Verify Accessory Fog Lamp function.

Parts Information

Part Number	Description
23206779	Accessory Fog Lamp Kit

Warranty Information

For vehicles repaired under warranty, use:

Labor Operation	Description	Labor Time
2680208*	Install Circuit to I/P Harness	0.5 hr
*This is a unique Labor Operation for Bulletin use only. It will not be published in the Labor Time Guide.		