

GROUP	NUMBER		
RECALL	22-01-070H		
DATE	MODEL(S)		
AUGUST, 2022	PALISADE (LX2)		

SUBJECT:

TRAILER TOW HITCH HARNESS INSPECTION (RECALL 235)

### \* IMPORTANT

### \*\*\* Dealer Stock & Retail Vehicles \*\*\*

Vehicle repairs related to safety recalls are critically important and must be performed properly in accordance with TSB procedures. Review this bulletin in its entirety prior to beginning any repair work.

As required by federal law, dealers must not deliver new vehicles for sale or for lease to customers until all open recalls have been performed. Dealers must also perform all open recalls on used vehicles, demo, and rental vehicles prior to placing them into customer use and whenever an affected vehicle is in the shop for any maintenance or repair.

Access the "Vehicle Information" screen (VIS) via WEBDCS to identify open recalls.

**Description:** Certain 2020 - 2022 Palisade (LX2) vehicles may be equipped with a Genuine Hyundai Accessory tow hitch assembly supplied by and available for purchase through Hyundai as a Port Installed Option (PIO), as a Dealer Installed Option (DIO) or through over the counter part sale. Certain tow hitch harness modules may develop an electrical short circuit. An electrical short could increase the risk of a tow hitch harness module fire while driving or while the vehicle is parked with the ignition off.

This bulletin provides the inspection procedure for vehicles <u>NOT</u> equipped with the trailer tow hitch and wire harness installed

#### **IMPORTANT NOTE:**

If the vehicle is equipped with a trailer tow hitch and wire harness, please refer to the Recall 235 Dealer Best Practice document for any additional interim instruction. Additional remedy instruction will be provided when available. Do not perform the inspection procedure outlined below.

### STUI



This TSB includes STUI picture(s) as a requirement. Where indicated, please include a copy of the RO or last 6 digits of the VIN and date of inspection on a piece of paper. Ensure the VIN and date of inspection are clearly visible. Finally, please ensure <u>all</u> captured pictures are completed according to the steps in this TSB and uploaded to STUI. All claims submitted that have illegible, incomplete, missing, or incorrect picture(s) are subject to debit.

Applicable Vehicles: Certain 2020 - 2022 MY Palisade (LX2)

SUBJECT:

# TRAILER TOW HITCH HARNESS INSPECTION (RECALL 235)

## **Warranty Information:**

MODEL	OP. CODE	OPERATION	OP. TIME	CAUSAL PART	NATURE	CAUSE
PALISADE (LX2)	RC235HYU	TRAILER TOW HITCH INSPECTION – NO WIRE HARNESS INSTALLED	0.2 M/H	S8F67-AC401	l11	ZZ3

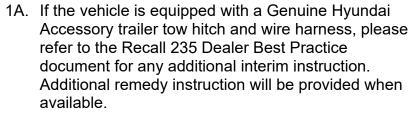
**NOTE 1:** The following service procedure ONLY applies to vehicles not equipped with the Genuine Hyundai Accessory trailer tow hitch or equipped with the Genuine Hyundai Accessory trailer tow hitch but without wire harness installed.

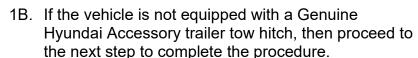
**NOTE 2:** Submit Claim on Campaign Claim Entry Screen.

**NOTE 3:** Claim <u>must</u> include a STUI picture of the rear center lower bumper clearly visible along with a piece of paper displaying the last 6 digits of the VIN and date of the inspection. **If not included, claim will be subject to debit.** 


#### Service Procedure:

- 1. Visually inspect the center rear lower bumper for the following:
  - Genuine Hyundai Accessory trailer tow hitch and wire harness installed.
  - Genuine Hyundai Accessory trailer tow hitch installed, but no visible harness connection installed.
  - No trailer tow hitch installed





1C. If the vehicle is equipped with a Genuine Hyundai Accessory trailer tow hitch, but there is no visible wire harness installed, then proceed to the next step to complete the procedure.









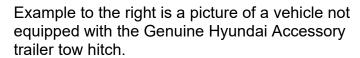
TSB #: 22-01-070H Page 2 of 3

# TRAILER TOW HITCH HARNESS INSPECTION (RECALL 235)

2. Write the last six digits of the VIN and date of repair onto a piece of paper and place it near the center of the rear bumper.



Using STUI, take a picture of the rear center lower bumper. Upload the photo to STUI.



3. Procedure complete.



TSB #: 22-01-070H Page 3 of 3