

#### Release Date: April 2021

#### Revision: 02

**Revision Description:** This bulletin is being revised to update the DOT/Mold Combination chart. Please discard all previous copies of N212329050.

Attention: It is a violation of Federal law for a dealer to deliver a new motor vehicle or any new or used item of motor vehicle equipment (including a tire) covered by this notification under a sale or lease until the defect or noncompliance is remedied.

All involved vehicles that are in dealer inventory must be held and not delivered to customers, dealer traded, or used for demonstration purposes until the repair contained in this bulletin has been performed on the vehicle.

Important: Verify that any service replacement tires are not part of this recall. Before installing the service tire, inspect the sidewall and verify the DOT date and mold number are not listed in the Tire Information Chart listed in the Service Procedure.

		Model Year		Model Year		Mode			
Make	Model	From	То	RPO	Description				
Buick	Enclave	2020	2020						
Cadillac	Escalade, Escalade ESV	2020	2020						
Cadillac	XT4	2020	2020						
Cadillac	XT5	2020	2020						
Chevrolet	Blazer	2019	2020						
Chevrolet	Express	2018	2021						
Chevrolet	Silverado 1500	2018	2020						
Chevrolet	Suburban	2020	2020						
Chevrolet	Tahoe	2020	2020						
Chevrolet	Traverse	2020	2020						
GMC	Acadia	2019	2020						
GMC	Savana	2018	2021						
GMC	Sierra 1500	2018	2020						
GMC	Yukon, Yukon XL	2020	2020						

Involved vehicles are marked "open" on the Investigate Vehicle History screen in GM Global Warranty Management system. This site should always be checked to confirm vehicle involvement prior to beginning any required inspections and/or repairs.

Condition	General Motors has decided that a defect which relates to motor vehicle safety exists in certain Continental tires installed as original equipment on certain 2018-2021 model year Chevrolet Express and GMC Savana vehicles; certain 2018-2020 model year Chevrolet Blazer and Silverado 1500 and GMC Acadia and Sierra 1500 vehicles; and certain 2020 model year Buick Enclave, Cadillac Escalade, Escalade ESV, XT4, XT5, Chevrolet Suburban, Tahoe, Traverse, and GMC Yukon and Yukon XL
	vehicles; or sold into the aftermarket by GM dealers. According to the tire manufacturer, Continental Tires the Americas (CTA), the affected tires may have an overcure condition and CTA has initiated a
	safety recall for these tires. According to CTA, overcured tires may experience a carcass break in the sidewall with sudden air loss or could develop a belt edge separation which could lead to partial or full
	tread/belt loss. These conditions may increase the risk of a crash.
Correction	Dealers will inspect vehicles and replace tires that have DOT number and production mold number
	combinations identified by Continental.



#### Parts

Quantity		Part Name	Part No.
As Required	265/45 R 21	104V TL CROSSCONTACT LX SPORT	42427606
As Required	255/70 R 17	112S TL GRABBER HTS	23376686
As Required	235/65 R 18	106H TL CROSSCONTACT LX SPORT	84458189
As Required	255/55 R 20	107H CROSSCONTACT LX20	84406073
As Required	265/70 R 17	113H TL AMERITRAC TR	19252710
As Required	275/55 R 20	111S TL CROSSCONTACT LX20 ECOPLUS+	22809730
As Required	255/55 R 20	107H TL CROSSCONTACT LX20 ECOPLUS+	23165672
As Required	225/75 R 16	115 S TL GRABBER HTS	19296018
As Required	275/60 R 20	115S TL GRABBER HTS60	84459908
As Required	235/60 R 18	103H TL PROCONTACT TX	84286792
As Required	255/70 R 17	110S TL GRABBER HTS	23242101

Important: Verify that any service replacement tires are not part of this recall. Before installing the service tire, inspect the sidewall and verify the DOT date and mold number are not listed in the Tire Information Chart listed in the Service Procedure.

#### US Dealers:

If you have concerns acquiring replacement tires through your normal process, please call the GM Tire Program at 1-877-728-4737.

#### Canada Dealers:

If you have concerns acquiring replacement tires through your normal process, please call their Continental Rep or 1-855-453-1962.

#### Export Dealers:

All export dealers are required to submit their involved vehicle claims once completed in cooperation with the local Continental Tire Distributor. Follow the documentation instructions later in this bulletin.

**Reminder:** Parts may be removed from Retail Inventory Management (RIM). Dealers should review the affected parts to confirm RIM managed status. Parts may have quantity limiters in effect.

#### Warranty Information

Labor Operation	Description	Labor Time	Trans. Type	Net Item
9105624	Inspect 4 Road Tires for Production Information (Inspect Only) Add: Dual Rear Wheels Add: Inspect Spare Tire (17" General Pickup And Express/Savana)	0.2 0.3 0.1	ZFAT	N/A
9105625	Replace First Tire (Includes Inspection) Add: Dual Rear Wheels Add: Each Additional Tire Replacement	0.5 0.3 0.3	ZFAT	N/A

**US & Canada - Net / Admin Allowance** - \$25 may be claimed for submitting the Tire Pre-Repair Authorization (PRA) into the Global Warranty Management (GWM) system and to return the tire(s) to the tire manufacturer.

US Dealers in Hawaii, Alaska, Puerto Rico, Guam and Canadian Dealers in Northwest and Yukon Territories - do not submit a PRA but contact Continental at 1-888-799-2168.

**US & Canada** - Please do NOT cut, drill or destroy the tire. Tires subject to this recall must be returned whole and intact.


**Export Dealers Only -** Export dealers must submit their involved vehicle claims once completed in cooperation with the local Continental Tire Distributor.



#### Service Procedure

**IMPORTANT:** Silverado and Sierra vehicles equipped with 17" General tires and Express and Savana vehicles equipped with 16" General tires may have a spare tire involved in this recall. Inspect the spare tire and determine if it is the same size and brand as the road tires. If it matches, inspect the sidewall information as described in the procedure. If it does not match, no further action is required for the spare tire.

This procedure involves inspecting the tire sidewall for manufacturing information. The mold number, in parenthesis along with the last four numbers in the DOT stamp (Date Code) indicate if the tire is involved in this recall. See the examples in the photographs below.



5672012



5672013

**Tire Information Chart** 

Model	Affected PN	Affected DOT wk(s) – Mold # combination
Tahoe	19252710	
Suburban		1518 - 073093
Silverado		
Sierra		
Tahoe	23242101	4118 - 414559
Suburban		4418 - 414560
Yukon XL		
Silverado		
Sierra		

### Product Safety Recall

N212329050 Tires Overcured

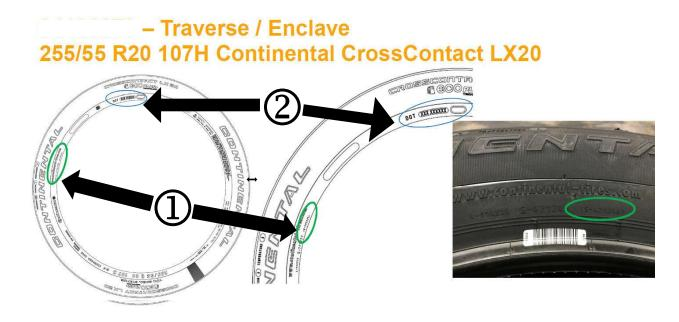
Tabaa	22000720	2010 412664
Tahoe	22809730	2019 - 412664
Yukon		2819 - 408920
Escalade		
Suburban		
Yukon XL		
Escalade ESV		
Silverado	23376686	0419 - 418563
Sierra		0919 - 418581
		1219 – 418561
		1219 - 418579
		1719 - 418570
		1719 - 418556
		1919 - 418579
		2419 - 418562
		3019 - 418582
		3019 - 418565
		10000
Silverado	84459908	3419 - 419783
Sierra	04433300	3519 - 419783
Traverse	23165672	2219 - 416939
Enclave	23103072	2319 - 416946
Enclave		
<b>T</b>	04400072	2719 - 416931
Traverse	84406073	5119 - 421241
Enclave		1120 - 421223
Express	19296018	5217 - 406494
Savana		5217 - 411003
		1718 - 411003
		3318 - 411003
		3918 - 414462
		4118 - 414462
		4418 - 406493
		2920 - 406500
		3020 - 406497
		3620 - 406497
		3620 - 406499
Blazer	84458189	0319 - 418516
XT5		1419 - 418526
Acadia		2719 - 418527
		2719 - 418532
		4219 - 418520
		0820 - 418527
Blazer	42427606	5218 - 419757
		0419 - 419759
VT/	04206702	
XT4	84286792	3819 - 418548
		3819 - 418549

The tires must contain the exact DOT week and mold number combination as specified in the chart above.

US & Canada - Please do NOT cut, drill or destroy the tire. Tires subject to this recall must be returned whole and intact.



#### **Traverse and Enclave**

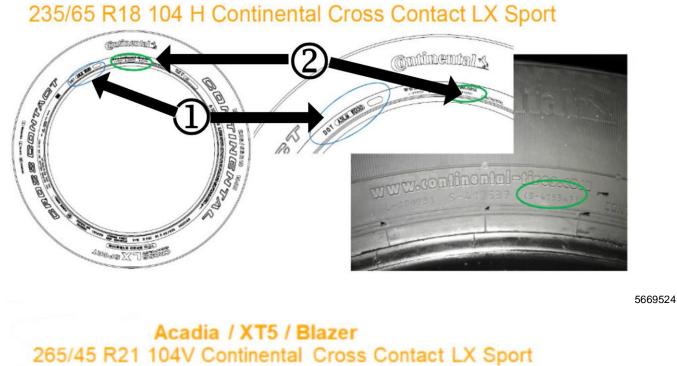


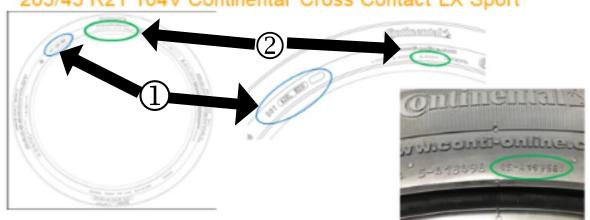
5668968

- 1. Inspect the tire sidewall as shown and verify the mold number (1) and DOT week (2).
- 2. If the mold number and DOT date fall within the Affected DOT wk(s) Mold # combination in the tire information chart, replace the tire.



#### Acadia, XT5 and Blazer





5752369

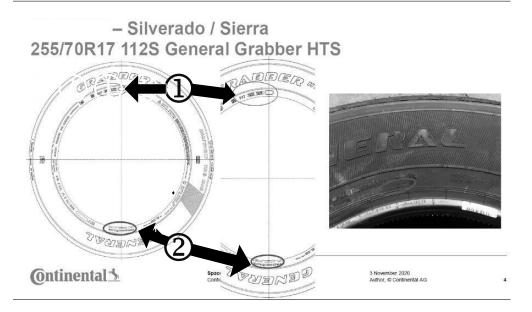
- 1. Inspect the tire sidewall as shown and verify the mold number (2) and DOT week (1).
- 2. If the mold number and DOT date fall within the Affected DOT wk(s) Mold # combination in the tire information chart, replace the tire.

# Product Safety Recall

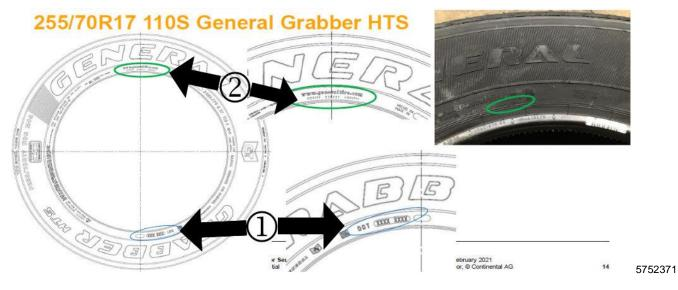
N212329050 Tires Overcured



#### Silverado and Sierra

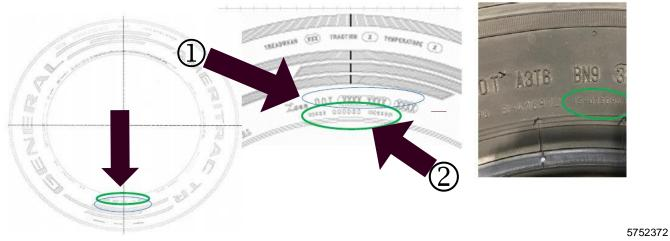


5668974

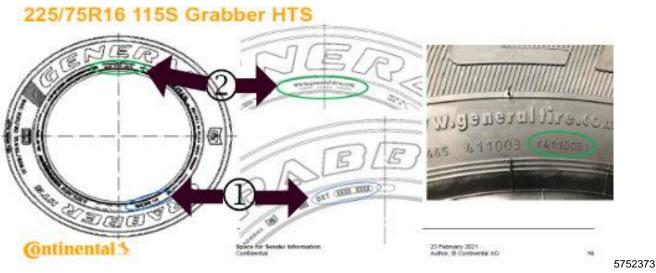




# 265/70R17 113H AmeriTrac TR



- 1. Inspect the tire sidewall as shown and verify the mold number (2) and DOT week (1).
- 2. If the mold number and DOT date fall within the *Affected DOT wk(s) Mold # combination* in the tire information chart, replace the tire.



Express and Savana

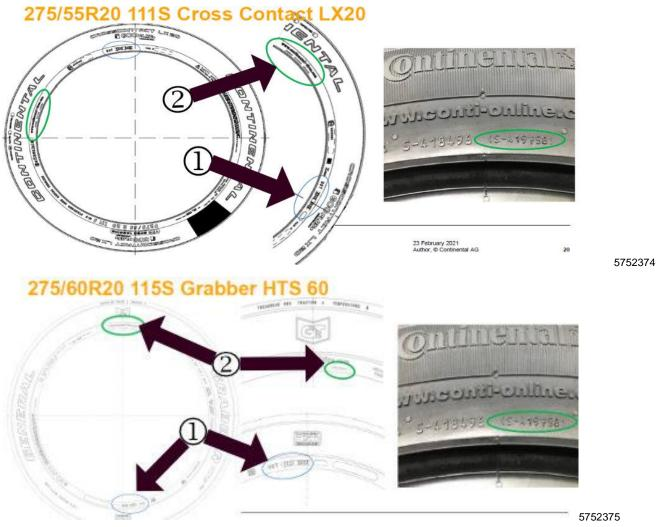
- 1. Inspect the tire sidewall as shown and verify the mold number (2) and the DOT week (1).
- 2. If the mold number and DOT date fall within the *Affected DOT wk(s) Mold # combination* in the tire information chart, replace the tire.

## **Product Safety Recall**

N212329050 Tires Overcured



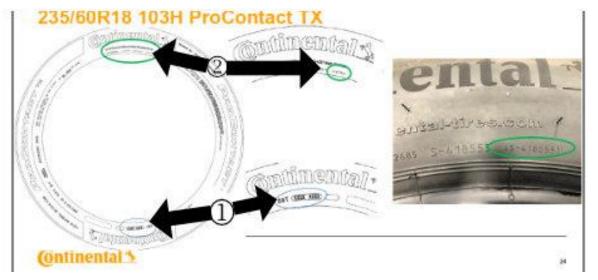
#### Tahoe, Suburban, Yukon and Escalade



- Inspect the tire sidewall as shown and verify the mold number (2) and the DOT week (1).
   If the mold number and DOT date fall within the *Affected DOT wk(s) Mold # combination* in the tire information chart, replace the tire.



#### XT4



5752377

- 1. Inspect the tire sidewall as shown and verify the mold number (2) and the DOT week (1).
- If the mold number and DOT date fall within the Affected DOT wk(s) Mold # combination in the tire information chart, replace the tire.

#### Additional Procedures Applicable to Export Countries Only

Dealers are required to contact local customers to coordinate vehicle inspection with the local Continental Tire Distributor. Inspections can be done at either the dealer or tire distributor.

If the mold number and DOT date fall within the information in the chart, the tire needs to be replaced.


The defective tire must have the sidewall information documented with photos. It is also necessary to drill two holes in the tire sidewall to ensure it is not put back into service.



5672013

1. Take a picture of the DOT stamp (Date Code).





2. Take a picture of the mold number, in parenthesis.



3. Take a picture of the bar code.



4. Drill two 13mm holes in the tire sidewall above the bar code label. Take a picture of the holes, including the barcode label.



#### **Tire Return Instructions:**

Note: The recalled tire return procedures are region specific. Please follow your country's return procedures outlined below.

Note: failure to comply with providing the necessary information puts the dealership at risk of a debited claim.

#### For US and Canada:

# The following process only applies to vehicle tires replaced per this recall. Follow the normal process for all other warranty replacement tires.

Please do NOT cut, drill or destroy the tire. Tires subject to this recall must be returned whole and intact.

Create a New Pre-Repair Authorization Document in Global Warranty Management (GWM)

- Select ZREG transaction type
- Select Tire Replacement Pre-Repair Type
- Enter required information on Pre-Repair Authorization tab. Required fields are marked with an "\*". Enter 8060460 in the Labor Operation field.
- Enter required information on the Tire Authorization tab. Select "Other" as the Removal Reason and enter "Product Safety Recall N21-2329050, Tire DOT Date \_\_\_\_(enter #### four-digit date) and Mold
   # (enter ####### six-digit mold number)" in the text box.
- For the two questions at the bottom of the page:
  - Select "Yes" for the first question at the bottom of the page (Was there visible cracking....?) and enter "Product Safety Recall N21-2329050, Tire DOT Date \_\_\_\_(enter #### four-digit date) and Mold # (enter ###### six-digit mold number)" in the text box.
  - Select "No" for the second question (Did the tire issue cause....?)
- Print the GWM Tire Replacement Document. Attach a copy of the complete Document to the job card.
- Detach the shipping label portion of the document, attach a copy to each tire using clear packing tape.
- Mark tires with the word "RECALL" on the sidewall
- Ship tire(s) immediately to address on GWM shipping label.
- Once the PRA is in "Accept" status, submit the transaction as follows:
  - Select ZFAT transaction
    - o Enter Pre-Repair Authorization Number in the "Reference Number" field
    - Use applicable tire replacement labor operation provided in this bulletin (9105625)
    - o Enter replacement tire part number and quantity in the Parts section
    - o No proration applies to used tires subject to this recall
    - o DO NOT select GM Pre-Repair Authorization in the "Authorization/Comments" section of the transaction
    - o DO NOT enter the PRA number in the Pre-Repair Authorization Number field.

#### For EXPORT COUNTRIES

Take photos per the service procedure and email to the country specific email address below.

Provide photos captured in the procedure above to the appropriate country representative listed in the table below. Email Subject Line: GM Tire Recall N21-2329050

Country	Email Photos of Tire Information
Mid-East (Not Israel)	Abdelrahman Elshami / abdelrahman.elshami@conti.de
Israel	Thomas STROHMEIER / Thomas.strohmeier@conti.de
Bahamas, Cayman Island, Costia Rica, Dominican El Salvadore, Gutamala, Republic, Mexico, Netherland Antillis, Nicaraugua, Panama	Camila Laveli / servicioaclientes@conti.com.mx
Chile, Colombia, Peru	Andres CAICEDO / Andres.caicedo@conti.com.ec
Korea Republic	JeongGu LEE / JeongGu.Lee@continental-corporation.com
Netherlands	Laurent GHYSSAERT / laurent.ghyssaert@continental.com



#### Dealer Responsibility - For USA & Export (USA States, Territories, and Possessions)

It is a violation of Federal law for a dealer to deliver a new motor vehicle or any new or used item of motor vehicle equipment (including a tire) covered by this notification under a sale or lease until the defect or noncompliance is remedied.

The US National Traffic and Motor Vehicle Safety Act provides that each vehicle that is subject to a recall of this type must be adequately repaired within a reasonable time after the customer has tendered it for repair. A failure to repair within sixty days after tender of a vehicle is prima facie evidence of failure to repair within a reasonable time. If the condition is not adequately repaired within a reasonable time, the customer may be entitled to an identical or reasonably equivalent vehicle at no charge or to a refund of the purchase price less a reasonable allowance for depreciation. To avoid having to provide these burdensome remedies, every effort must be made to promptly schedule an appointment with each customer and to repair their vehicle as soon as possible. In the recall notification letters, customers are told how to contact the US National Highway Traffic Safety Administration if the recall is not completed within a reasonable time.

#### **Dealer Responsibility** – All

All new, used, GM Certified Used, courtesy transportation vehicles, dealer shuttle vehicles, etc. in dealers' possession and subject to this recall <u>must</u> be held and inspected/repaired per the service procedure of this bulletin <u>before</u> customers take possession of these vehicles. Involved vehicles must be held and not delivered to customers, dealer-traded, released to auction, used for demonstration, or any other purpose.

All GM Certified Used vehicles currently in the dealers' inventory within the Certified Pre-Owned Inventory System (CPOIS) will be de-certified and must be held and remedied per the service procedure in this bulletin. Upon submitting an accepted/paid warranty transaction in the Global Warranty Management (GWM) system, the vehicle can be re-certified for sale within the CPOIS system, or once again be used in the CTP program.

Dealers are to service all vehicles subject to this recall at no charge to customers, regardless of mileage, age of vehicle, or ownership, from this time forward.

Customers who have recently purchased vehicles sold from your vehicle inventory, and for which there is no customer information indicated on the dealer listing, are to be contacted by the dealer. Arrangements are to be made to make the required correction according to the instructions contained in this bulletin. A copy of the customer letter is provided in this bulletin for your use in contacting customers. Recall follow-up cards should not be used for this purpose, since the customer may not as yet have received the notification letter.

In summary, whenever a vehicle subject to this field action enters your vehicle inventory you must take the steps necessary to ensure the program correction has been made before selling the vehicle. In addition, for vehicles entering your facility for service, you are required to ensure the customer is aware of the open field action and make every reasonable effort to implement the program correction as set forth in this bulletin prior to releasing the vehicle.

#### **Dealer Reports**

For dealers with involved vehicles, a listing has been prepared and will be available through GM GlobalConnect Maxis Field Action Reports or sent directly to export dealers. The Inventory tab of the dealer reports will contain VINs that apply to this recall. This information is intended to assist dealers with the **PROMPT COMPLETION** of these vehicles. The Customer In-Service tab will contain customer names and addresses from Motor Vehicle Registration Records. The use of such motor vehicle registration data for any purpose other than follow-up necessary to complete this recall may be a violation of law in several states.

#### Courtesy Transportation - For USA & Canada

Courtesy transportation is available for customers whose vehicles are involved in a product program and still within the warranty coverage period. See General Motors Service Policies and Procedures Manual for courtesy transportation program details.

#### **Customer Notification**

USA & Canada - General Motors will notify customers of this recall on their vehicle. (see copy of customer letter included with this bulletin).

Export - Letters will be sent to known owners of record located within areas covered by the US National Traffic and Motor Vehicle Safety Act. For owners outside these areas, dealers should notify customers using the attached sample letter.



We Support Voluntary Technician Certification





# **IMPORTANT SAFETY RECALL**

March 2021

This notice applies to your vehicle, VIN: \_\_\_\_

Dear General Motors Customer:

Г

This notice is sent to you in accordance with the National Traffic and Motor Vehicle Safety Act.

General Motors, based on information provided by Continental Tires the Americas (CTA), has decided that a defect which relates to motor vehicle safety exists in certain Continental tires installed as original equipment on 2018-2021 model year Chevrolet Express and GMC Savana vehicles; certain 2018-2020 model year Chevrolet Blazer and Silverado 1500 and GMC Acadia and Sierra 1500 vehicles; and certain 2020 model year Buick Enclave, Cadillac Escalade, Escalade ESV, XT4, XT5, Chevrolet Suburban, Tahoe, Traverse, and GMC Yukon and Yukon XL vehicles. As a result, GM is conducting a safety recall. We apologize for this inconvenience. However, we are concerned about your safety and continued satisfaction with our products.

	<ul> <li>I M P O R T A N T</li> <li>Your vehicle is involved in GM safety recall N212329050.</li> <li>Schedule an appointment with your GM dealer.</li> <li>This service will be performed for you at no charge.</li> </ul>
Why is your vehicle being recalled?	According to the tire manufacturer, Continental Tires the Americas (CTA), the affected tires may have an overcure condition and CTA has initiated a safety recall for these tires.
	According to CTA, overcured tires may experience a carcass break in the sidewall with sudden air loss or could develop a belt edge separation which could lead to partial or full tread/belt loss. These conditions may increase the risk of a crash.
What will we do?	Your GM dealer will inspect your vehicle's tires. If a tire has the DOT number and production mold number combinations identified by Continental as subject to the recall, your dealer will replace the tire with a new tire of the same or equivalent size and description free of charge, including mounting, balancing and taxes.
	If you have already replaced an affected tire prior to your receipt of this notice due to the condition described, Continental may reimburse you for the cost of the comparable replacement tire, including mounting, balancing and taxes. To be eligible for reimbursement, you must complete a Reimbursement Request Form and submit this form with the required documents to Continental. The Reimbursement Request Form is available at www.continentaltire.com, scroll to the bottom of the page and click on TIRE RECALL or you may request a form by calling CTA Customer Relations at 1-888-799-2168.
	The tires must meet both DOT and mold number in order to be part of the recall. Details of the DOT and mold number combinations can also be found on www.continentaltire.com, scroll to the bottom of the page and click TIRE RECALL.
	Because of service scheduling requirements, it is likely that your dealer will need your vehicle longer than the actual inspection or service correction time of approximately 90 minutes.



What should you<br/>do?You should contact your GM dealer to arrange a service appointment as soon as<br/>possible.

Do you have questions? If you have questions or concerns that your dealer is unable to resolve, please contact the appropriate Customer Assistance Center at the number listed below.

Division	Number	Text Telephones (TTY)
Buick	1-866-608-8080	1-800-832-8425
Cadillac	1-866-982-2339	1-800-833-2622
Chevrolet	1-800-630-2438	1-800-833-2438
GMC	1-866-996-9463	1-800-462-8583
Puerto Rico – English	1-800-496-9992	
Puerto Rico – Español	1-800-496-9993	
Virgin Islands	1-800-496-9994	

If after contacting your dealer and the Customer Assistance Center, you are still not satisfied we have done our best to remedy this condition without charge and within a reasonable time, you may wish to write the Administrator, National Highway Traffic Safety Administration, 1200 New Jersey Avenue, SE, Washington, DC 20590, or call the toll-free Vehicle Safety Hotline at 1.888.327.4236 (TTY 1.800.424.9153), or go to http://www.safercar.gov. The National Highway Traffic Safety Administration Campaign ID Number for this recall is 21V115.

Federal regulation requires that any vehicle lessor receiving this recall notice must forward a copy of this notice to the lessee within ten days.

Maryann L. Combs Vice President Global Vehicle Safety

GM Recall: N212329050