


AREFURB APARTS AFINANCE

Disc Brake Extension Tube sealant inspection.

• Inspect the area where the extension tube seats on the caliper for sealant, if sealant is present as shown in the photo below there is no need to remove the extension tube or do any repair.



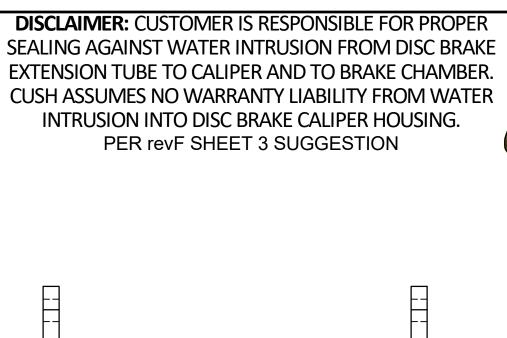
- If there is no sealant present in the exterior inspection, the extension tube should be removed and verify the sealant is missing.
- If there is no sealant, inspect the caliper fulcrum area for water intrusion or evidence of water.
- If there is evidence of water intrusion or corrosion contact Trail King Customer service for further repair procedures and caliper replacement.
- If no water intrusion or corrosion is present follow the sealing procedure K0590-12 attached.

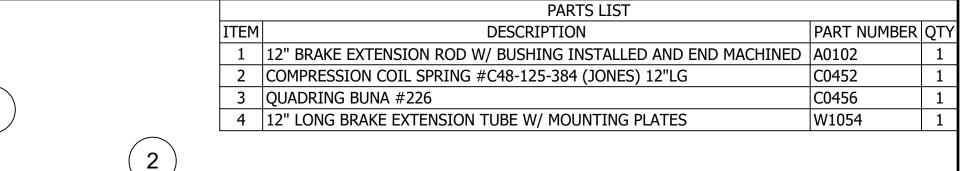


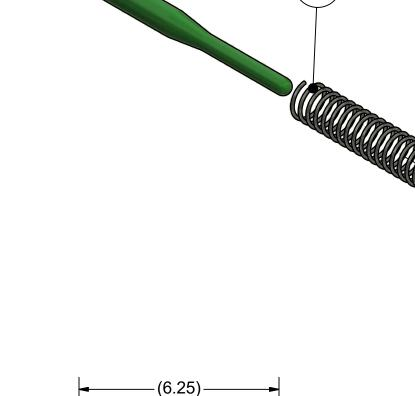
Phone: (800) 843-3324

trailking.com

@trailkingind







Ø.70

(2.50)

ADDED SHEET 3, REMOVED 1 QUADRING AND BOTH GASKETS 8/14/18 DJW ADDED 2x C0720 8/8/18 DJW Ε UPDATED TOLERANCES PER Cpk STUDY D.1 7/19/18 DJW REVISION DESCRIPTION DCN# REV DATE BY CHK DRAFTSMAN: DWALKER 7/16/2018 TITLE:

NOTES:		

ASSEMBLY NOTE:

- 1. LUBRICATE W/ ANTI-SEIZE ON INSIDE OF HOUSING 4" DEEP FROM CHAMBER SIDE, NO CONTACT WITH **SEALING SURFACES**
- 2. PAINT SPRING (C0452) W/ BLACK SPRAY PAINT AND LET DRY BEFORE ASSEMBLY

SHIPPING NOTE:

3. PACK 1 QUADRING (C0456) IN A BAG, OR BULK PACKAGE PER ORDER

QC NOTE:

- 4. SEE WI-6620 K0590-12 & WI-6520 (REF WI-6622)
- 5. QC TO CHECK AND RECORD DATA IN WIX-6620-K0590-12

CHECKED: CHK	
RELEASED: APP	12" LONG DISKBRAKE CHAMBER
WEIGHT: N/A	EXTENSION KIT
MATERIAL:	

ALL OF THE INFORMATION SHOWN TOLERANCE UNLESS OTHERWISE STATED: HEREIN IS THE INTELLECTUAL FRACTIONS = +/- 1/16 PROPERTY OF CUSH CORP AND IS .XX = +/- .06.XXX = +/-.031SUBMITTED ONLY ON A CONFIDENTIAL BASIS. THE PROJECT NO: RECIPIENT AGREES THAT NO

DISCLOSURE OF THIS INFORMATION WILL BE MADE TO A THIRD PARTY

WITHOUT WRITTEN CONSENT OF

CUSH CORP

PHONE: 417-724-1239 ANGLES = +/- 1° www.cushcorp.com DRAWING(PART) NO: REV: SHEET

A-SIZE: NTS B-SIZE: 1/2 F 11176 OF D-SIZE: 1/X

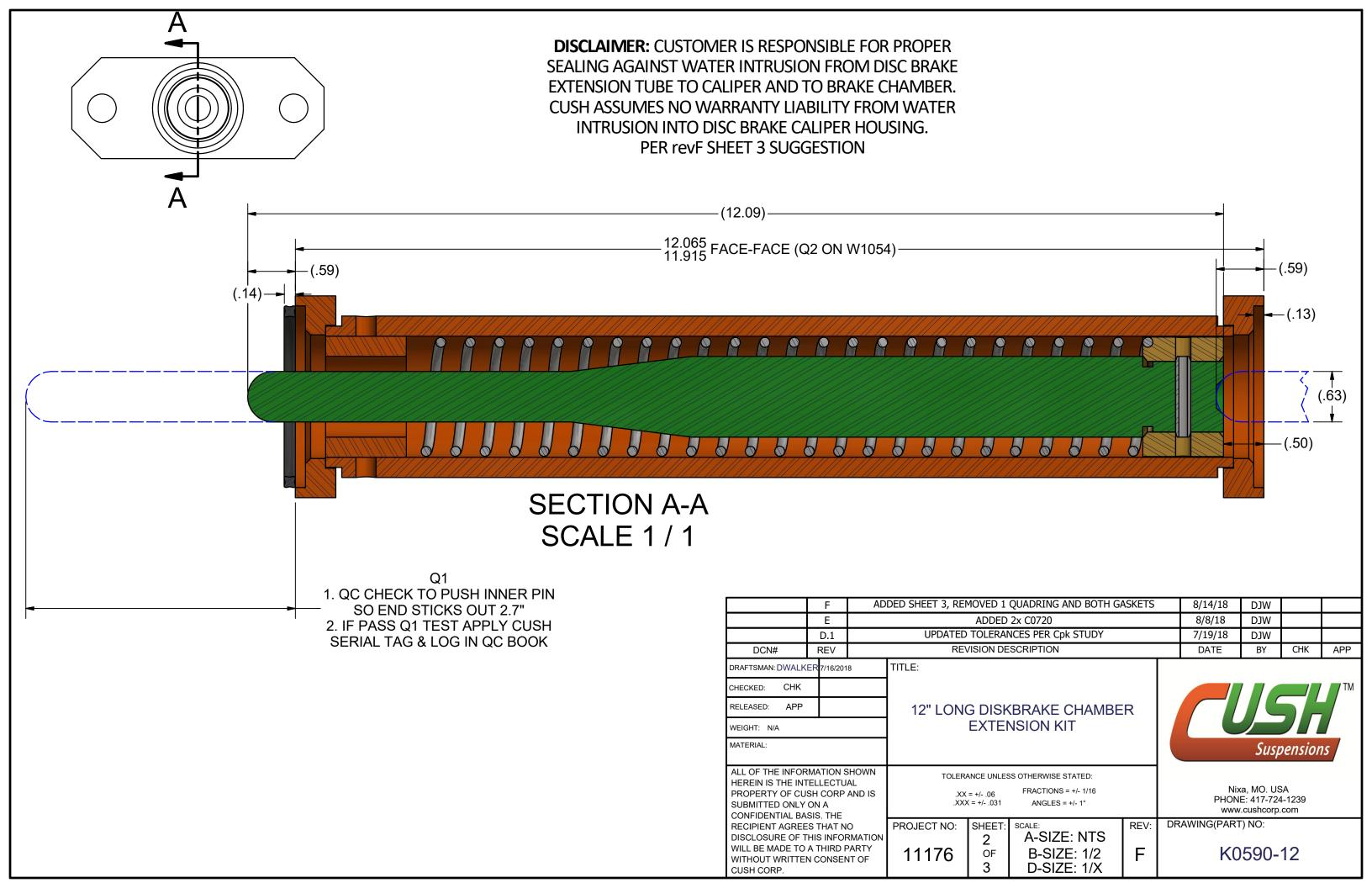
K0590-12

Nixa, MO. USA

Suspensions

QUAD RING IN BRAKE CALIPER HOUSING FOR

SEALING.









< REF OF SQUISH PATTERN (CALIPER SIDE)

^ STEP 1: 1/4" BEAD IN STEP (CALIPER SIDE)

^ STEP 2: 1/8" BEAD AROUND HOLE (CALIPER SIDE)

CUSH RECOMMENED SEALING NOTES

DISCLAIMER: CUSTOMER IS RESPONSIBLE FOR PROPER SEALING AGAINST WATER INTRUSION FROM DISC BRAKE EXTENSION TUBE TO CALIPER AND TO BRAKE CHAMBER. CUSH ASSUMES NO WARRANTY LIABILITY FROM WATER INTRUSION INTO DISC BRAKE CALIPER HOUSING.

PER revF SHEET 3 SUGGESTION

v STEP 1: 1/8" BEAD IN STEP (CAHMEBR SIDE)



v REF OF SQUISH PATTERN (CHAMBER SIDE)



FOR SEALING EXTENSION TUBE USE PERMATEX "THE RIGHT STUFF" (#85224)

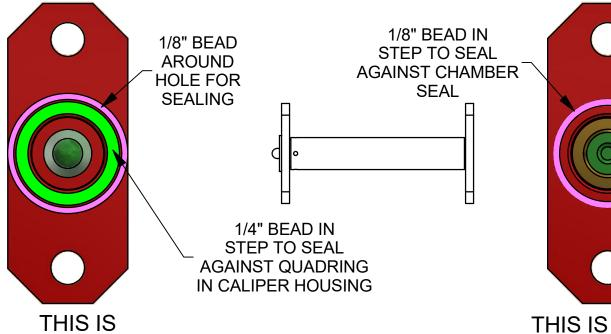
- 1. ALL MATING FACES SHOULD BE CLEANED AND DRIED (BRAKE EXTENSION TUBE, CALIPER MOUNT, AND BRAKE CHAMBER)
- 2. USE A 1/8"-1/4" CONTINUOUS BEAD AS SHOWN ABOVE
- 3. ASSEMBLE PARTS WITHIN 5 MINUTES

READ AND FOLLOW DIRECTIONS ON CAN FOR PROPER INSTALLATION.

VIEW TECHNICAL DATA SHEET FOR MORE INSTRUCTIONS AND NOTES

https://www.permatex.com/tech-documents-results/?doc_num=85224

ORING TURNED OFF FOR VISIBILITY



THIS IS **CALIPER SIDE**

CHAMBER SIDE 8/14/18 DJW 8/8/18

		ADDED 2X CO720						0/0/10	שועט		
	D.1		UPDATED TOLERANCES PER Cpk STUDY					7/19/18	DJW		
DCN#	REV		REVISION DESCRIPTION					DATE	BY	CH	
DRAFTSMAN: DWALKER 7/16/2018		TITLE:									
CHECKED: CHK											
RELEASED: APP			12" LONG DISKBRAKE CHAMBER								
WEIGHT: N/A			EXTENSION KIT								
MATERIAL:									Susp	ensi	
ALL OF THE INFORMATION SHOWN HEREIN IS THE INTELLECTUAL PROPERTY OF CUSH CORP AND IS SUBMITTED ONLY ON A CONFIDENTIAL BASIS. THE RECIPIENT AGREES THAT NO DISCLOSURE OF THIS INFORMATION WILL BE MADE TO A THIRD PARTY WITHOUT WRITTEN CONSENT OF CUSH CORP.		TOLERANCE UNLESS OTHERWISE STATED:									
		.XX = +/06 FRACTIONS = +/- 1/16 .XXX = +/031 ANGLES = +/- 1°					PHON	ka, MO. US E: 417-724 cushcorp.	I-1239		
		PROJECT NO:	SHEET:	SCALE: A-SIZE: NTS	REV:	DRA	AWING(PART	T) NO:			
		11176	OF 3	B-SIZE: 1/2 D-SIZE: 1/X	F		K0	590-	12		

ADDED SHEET 3, REMOVED 1 QUADRING AND BOTH GASKETS

ADDED 2x C0720