

David J. Johnson Director Service Engineering Operations Ford Customer Service Division Ford Motor Company P. O. Box 1904 Dearborn, Michigan 48121

November 3, 2021

TO: All U.S. Ford and Lincoln Dealers

SUBJECT: Safety Recall 21S43 Certain 2011 - 2013 Model Year Explorer Vehicles with Rear Wheel Knuckles that have been Replaced Rear Toe Link Inspection/Replacement

AFFECTED VEHICLES

Vehicle	Model Year	Assembly Plant	Build Dates
Explorer	2011-2013	Chicago	May 17, 2010 through September 2, 2012

Note: In the United States this recall only affects vehicles that are registered, have ever been registered, or were sold in the following corrosion states.

In the United States									
Connecticut	Delaware	Illinois	Indiana	lowa					
Kentucky	Maine	Maryland	Massachusetts	Michigan					
Minnesota	Missouri	New Hampshire	New Jersey	New York					
Ohio	Pennsylvania	Rhode Island	Vermont	Virginia					
West Virginia	Wisconsin	District of Columbia							

REASON FOR THIS SAFETY RECALL

Some of the affected vehicles that have had one (or both) rear wheel knuckle(s) replaced and were sold or operated in certain traditional corrosion areas where road salt is used extensively during winter months, may experience a seized toe link ball joint resulting in a fracture of the outboard section of the rear suspension toe link. A seized toe link ball joint can increase bending stresses in the toe link outboard of the turnbuckle. Rear toe link fracture while driving could result in unusual vehicle handling characteristics, or difficulty controlling the vehicle, and may increase the risk of a crash.

SERVICE ACTION

As an interim repair, dealers are to inspect the rear toe link bushing to see if they have been replaced. If the toe link bushing has been replaced, then as an interim repair, the dealer will check the affected toe link ball joint's integrity and, if necessary, replace the rear wheel knuckle(s), and toe links(s) and adjust rear toe. This service must be performed on all affected vehicles at no charge to the vehicle owner.

A final repair will be available end of fourth quarter 2021.

OWNER NOTIFICATION MAILING SCHEDULE

Owner letters are expected to be mailed the week of November 15, 2021. Dealers should repair any affected vehicles that arrive at their dealerships, whether or not the customer has received a letter.

PLEASE NOTE:

Federal law requires dealers to complete this recall service before a new vehicle is delivered to the buyer or lessee. Violation of this requirement by a dealer could result in a civil penalty of up to \$21,000 per vehicle. Correct all vehicles in your new vehicle inventory before delivery.

ATTACHMENTS

Attachment I:Administrative InformationAttachment II:Labor Allowances and Parts Ordering InformationAttachment III:Technical InformationOwner Notification LettersRecall Reimbursement Plan

QUESTIONS & ASSISTANCE

For questions and assistance, contact the Special Service Support Center (SSSC) via the SSSC Web Contact Site. The SSSC Web Contact Site can be accessed through the Professional Technician System (PTS) website using the SSSC link listed at the bottom of the OASIS VIN report screen or listed under the SSSC tab.

Sincerely,

Pf Johnson

David J. Johnson

ATTACHMENT I Page 1 of 3

Safety Recall 21S43

Certain 2011 - 2013 Model Year Explorer Vehicles with Rear Wheel Knuckles that have been Replaced Rear Toe Link Inspection/Replacement

OASIS ACTIVATION

OASIS will be activated on November 3, 2021.

FSA VIN LISTS ACTIVATION

FSA VIN Lists will be available through <u>https://web.fsavinlists.dealerconnection.com</u> on November 3, 2021. Owner names and addresses will be available by November 29, 2021.

NOTE: Your FSA VIN Lists may contain owner names and addresses obtained from motor vehicle registration records. The use of such motor vehicle registration data for any purpose other than in connection with this recall is a violation of law in several states, provinces, and countries. Accordingly, you must limit the use of this listing to the follow-up necessary to complete this recall.

SOLD VEHICLES

- Ford has not issued instructions to stop selling/delivering or driving used vehicles under this safety recall. Owners should contact their dealer for an appointment to have their vehicles remedied as soon as practicable. Owners can continue to safely drive their vehicles.
- Immediately contact any of your affected customers whose vehicles are not on your VIN list but are identified in OASIS. Give the customer a copy of the Owner Notification Letter (when available) and schedule a service date.
- Correct other affected vehicles identified in OASIS which are brought to your dealership.
- Dealers are to prioritize repairs of customer vehicles over repairs of new and used vehicle inventory.

STOCK VEHICLES

- Correct all affected units in your new vehicle inventory before delivery.
- Use OASIS to identify any affected vehicles in your used vehicle inventory.

DEALER-OPERATED RENTAL VEHICLES

The Fixing America's Surface Transportation (FAST) Act law effective June 2016 prohibits a rental company from selling, renting or leasing vehicles subject to a safety or compliance recall. Please consult your legal counsel for legal advice.

TITLE BRANDED / SALVAGED VEHICLES

Affected title branded and salvaged vehicles are eligible for this recall.

Certain 2011 - 2013 Model Year Explorer Vehicles with Rear Wheel Knuckles that have been Replaced Rear Toe Link Inspection/Replacement

OWNER REFUNDS

- This safety recall must still be performed, even if the owner has paid for a previous repair. Claiming a refund will not close the recall on the vehicle.
- Ford Motor Company is offering a refund for owner-paid repairs covered by this recall if the repair was performed prior to the date indicated in the reimbursement plan, which is posted with this bulletin. Owners are directed to seek reimbursement through authorized dealers or, at their option, directly through Ford Motor Company at P.O. Box 6251, Dearborn, MI 48121-6251.
- Dealers are also pre-approved to refund owner-paid <u>emergency</u> repairs that were performed away from an authorized servicing dealer after the end date specified in the reimbursement plan. Non-covered repairs, or those judged by Ford to be excessive, will not be reimbursed.
- Refunds will only be provided for the cost associated with replacement of the rear toe links due to fracture.

RENTAL VEHICLES

If rear wheel knuckle replacement is required dealers are pre-approved for up to 1 day for a rental vehicle. Follow Extended Service Plan (ESP) guidelines for dollar amounts. Rentals will only be reimbursed for the day(s) the vehicle is at the dealership for part replacement. Prior approval for more than 1 rental day is required from the SSSC. Contact the SSSC via the SSSC Web Contact Site for consideration and approval if appropriate.

ADDITIONAL REPAIR (LABOR TIME AND/OR PARTS)

Additional repairs identified as necessary to complete the FSA should be managed as follows:

- For related damage and access time requirements, refer to the Warranty and Policy Manual / Section 6 – Ford & Lincoln Program Policies / General Information & Special Circumstances for FSA's / Related Damage.
- For vehicles within new vehicle bumper-to-bumper warranty coverage, no SSSC approval is required, although related damage must be on a separate repair line with the "Related Damage" radio button checked.
 - Ford vehicles 3 years or 36,000 miles
- For vehicles outside new vehicle bumper-to-bumper warranty coverage, submit an Approval Request to the SSSC Web Contact Site prior to completing the repair.

ATTACHMENT I

Page 3 of 3

Safety Recall 21S43

Certain 2011 - 2013 Model Year Explorer Vehicles with Rear Wheel Knuckles that have been Replaced Rear Toe Link Inspection/Replacement

CLAIMS PREPARATION AND SUBMISSION

- **Claim Entry**: Enter claims using Dealer Management System (DMS) or One Warranty Solution (OWS) online.
 - When entering claims, select claim type 31: Field Service Action. The FSA number 21S43 is the sub code.
 - For additional claims preparation and submission information, refer to the Recall and Customer Satisfaction Program (CSP) Repairs in the OWS User Guide.
- **Related Damage/Additional labor and/or parts**: Must be claimed as Related Damage on a separate repair line from the FSA with same claim type and sub code as described in Claim Entry above.

IMPORTANT: Click the Related Damage Indicator radio button.

- **Rentals:** For rental vehicle claiming, follow Extended Service Plan (ESP) guidelines for dollar amounts. Enter the total amount of the rental expense under Miscellaneous Expense code RENTAL.
- **Refunds:** Submit refunds on a separate repair line.
 - Program Code: 21S43 Misc. Expense: ADMIN
 - Misc. Expense: REFUND Misc. Expense: 0.2 Hrs.
 - Multiple refunds should be submitted on one repair line and the invoice details for each repair should be detailed in the comments section of the claim.

Certain 2011 - 2013 Model Year Explorer Vehicles with Rear Wheel Knuckles that have been Replaced Rear Toe Link Inspection/Replacement

LABOR ALLOWANCES

Description	Labor Operation	Labor Time	
Inspect toe link to knuckle connection. Vehicle is not equipped with rear toe link ball joints on Either rear knuckle. – This labor operation will CLOSE this FSA.	21S43B	0.3 Hours	
Check toe link ball joints torque One Side (pass), replace toe link outer bolts. (Alignment is NOT Required) – This interim inspection will NOT close this FSA,	21S43C	0.5 Hours	
Check toe link ball joints torque Both Sides (both pass), replace toe link outer bolts. (Alignment is NOT Required) – This interim inspection will NOT close this FSA ,	21S43D	0.7 Hours	
Check toe link ball joints torque, replace one (1) rear suspension toe link, and replace one (1) wheel knuckle – AWD – This interim repair will NOT close this FSA	21S43E	1.8 Hours	
Check toe link ball joints torque, replace both rear suspension toe links, and replace two (2) wheel knuckles – AWD – This interim repair will NOT close this FSA	21S43F	2.9 Hours	
Check toe link ball joints torque, replace one (1) rear suspension toe link, and replace one (1) wheel knuckle – FWD – This interim repair will NOT close this FSA	21S43G	1.6 Hours	
Check toe link ball joints torque, replace both rear suspension toe links, and replace two (2) wheel knuckles – FWD – This interim repair will NOT close this FSA	21S43H	2.5 Hours	
Check alignment and, if necessary, adjust rear toe	21S43J	0.6 Hours	

Certain 2011 - 2013 Model Year Explorer Vehicles with Rear Wheel Knuckles that have been Replaced Rear Toe Link Inspection/Replacement

PARTS REQUIREMENTS / ORDERING INFORMATION

Part Number	Description	Engine	AWD/FWD	Order Quantity	Claim Quantity				
Parts Required if Toe Link Ball Joints Pass									
-W715419-S439	Toe Link Bolt (1 bolt per side, 4 Bolts in each package)All		All	As Required					
-W520516-S441	Toe Link Nut (1 nut per side)	All	All	As Required					
*Note: If part W520516-S441 is not available then part W520215-S440 is an alternate option.									
Interim Repair Parts Required if a Toe Link Ball Joint Fails									
Part Number	Description	Engine	AWD/FWD	Order Quantity	Claim Quantity				
	Rear Toe Link Kit – See affected Engine and AWD/FWD detail	3.5L TiVCT	AWD	1	1				
		3.5L GTDI							
DB5Z-5A972-J		3.7L DOHC							
		3.7L DOHC	FWD						
	Rear Toe Link Kit – See affected Engine and AWD/FWD detail	2.3L GTDI	AWD	1	1				
		2.3L GTDI	FWD						
DB5Z-5A972-K		2.0L GTDI							
		3.5L TiVCT							
DB5Z-5B759-B	Left Rear Knuckle	As Required							
DB5Z-5B758-B	Right Rear Knuckle			As Required					
-W712435-S439	Wheel Hub Nut (1 nut per side)			As Required					
-W710681-S439	Brake Caliper Bolts (2 bolts per side)			As Required					
-W708733-S439	Brake Disk Retainer Bolt (1 bolt per side)			As Required					
-W520213-S440	Rear Stabilizer Link Nut (1 nut per side)			As Required					
-W714033-S439	Shock Absorber Bolt (1 bolt per side)			As Required					
-W715419-S439	Trailing Arm Bolt (1 bolt per side	As Required							
-W520516-S441	Trailing Arm Nut (1 nut per side	As Required							
-W715127-S439	Upper Control Arm, Lower Conside)	As Required							
-W520517-S440	Upper Control Arm, Lower Control Arm, Lower Control Arm, Lower Control Arm, Lower Control State (1997)	As Required							
-W714516-S439	Wheel Hub Bolts (4 bolts per si	As Required							

Note: The rear toe link kits contain the parts necessary to replace the toe links on both sides of the vehicle

Certain 2011 - 2013 Model Year Explorer Vehicles with Rear Wheel Knuckles that have been Replaced Rear Toe Link Inspection/Replacement

Order your parts through normal order processing channels. To guarantee the shortest delivery time, an emergency order for parts must be placed.

Less than 2% of the affected vehicle population is expected to require rear wheel knuckle replacement.

DEALER PRICE

For latest prices, refer to DOES II.

PARTS RETENTION, RETURN, & SCRAPPING

Follow the provisions of the Warranty and Policy Manual, Section 1 - WARRANTY PARTS RETENTION AND RETURN POLICIES. If a replaced part receives a scrap disposition, the part must be scrapped in accordance with all applicable local, state and federal environmental protection and hazardous material regulations. Federal law prohibits selling motor vehicle parts or components that are under safety, compliance, or emissions recall.

EXCESS STOCK RETURN

Excess stock returned for credit must have been purchased from Ford Customer Service Division in accordance with Policy Procedure Bulletin 4000.

REPLACED FSA PARTS INSPECTION AND SIGN OFF

Effective March 1st 2021 all parts replaced as part of an FSA repair with a repair order open date of March 1st 2021 or later must be inspected and signed off on the repair order by a member of your dealers fixed operations management team or an employee the task has been delegated to. If the task is to be delegated to a non-management employee, the employee needs to be someone other than the technician who completed the repair and needs to understand the importance of completing this task consistently and accurately.

- All parts replaced as part of an FSA repair should be returned to the parts department following the Warranty Parts Retention and Return Policies.
- Inspect the replaced parts to verify the FSA repair was completed.
- If the FSA repair is found to be complete, the designated employee signs the repair order line or parts return stamp area (electronic or hand signed) for the FSA repair indicating the parts were inspected and validated to have been replaced.
- After the parts have been inspected, they should be handled based on the guidance in the parts status report in the Online Warranty System (Hold, Return, CORE, Scrap, etc.).
- This process is subject to review during warranty audits for FSA repairs with a repair order open date of March 1st 2021 or later. Any eligible FSA claims requiring parts replacement, found not to have been inspected and signed off during a warranty audit will be subject to chargeback and consideration for enrollment into the Dealer Incomplete Recall Repair Process.

Certain 2011 - 2013 Model Year Explorer Vehicles with Rear Wheel Knuckles that have been Replaced Rear Toe Link Inspection/Replacement

Note: Other approvals (electronic or handwritten) for add-on repair lines, dealer owned vehicle repairs, and repeat repairs do not qualify as FSA parts inspection approvals. The post repair FSA parts inspection process (electronic or handwritten) is independent from other warranty approval requirements. The approval by the designated employee implies that the FSA parts were found to be replaced and must be able to be clearly identified on the Repair Order. If multiple FSA's require approval on a single Repair Order, each applicable occurrence will require individual post repair approval by the designated employee.

CERTAIN 2011-2013 MODEL YEAR EXPLORER VEHICLES — REAR SUSPENSION TOE LINK TO WHEEL KNUCKLE BALL JOINT

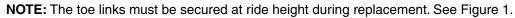
SERVICE PROCEDURE

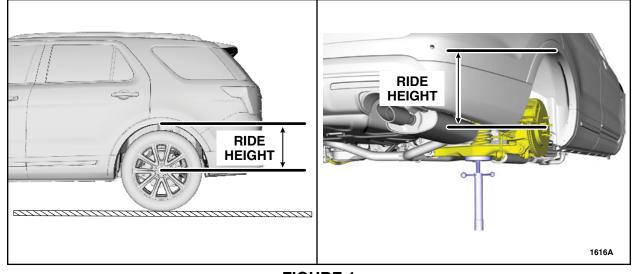
WARNING: Suspension fasteners are critical parts that affect performance of vital components and systems. Tighten fasteners as specified. Measure the distance from the center of the wheel hub to the lip of the fender with the vehicle in a level, static ground position (ride height) before disassembly. When securing the *new* toe link, it must be secured at the previously measured ride height.

WARNING: Tighten the suspension bushing fasteners with the suspension supported at ride height or with the weight of the vehicle resting on the wheels and tires, otherwise toe link and bushing damage may occur.

NOTE: This recall is to be performed on both the right rear and the left rear suspension.

- 1. Measure the distance from the center of the wheel hub to the lip of the fender with the vehicle in a level, static ground position (ride height) before disassembly. See Figure 1.
- **NOTE:** The new toe link adjustment sleeve jam nuts are only finger tight. The jam nuts must be tightened to the torque specification in the Workshop Manual (WSM) even if toe adjustment is not necessary.









- 2. Position the vehicle on a hoist. Please follow the WSM procedures in Section 100-02.
- 3. Inspect the rear toe link at the rear wheel knuckle to determine if the vehicle is equipped with a ball joint or bushing. A ball joint will have a rubber moisture seal covering the connecting joint. See Figure 2. Is the vehicle equipped with a ball joint or a bushing?

For Ball Joint - Proceed to Step 4. For Bushing - This recall does not apply.


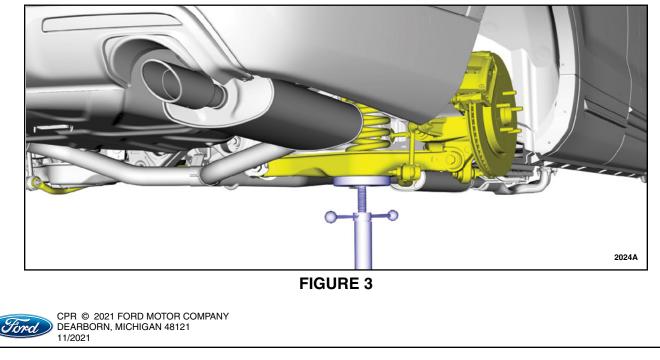


FIGURE 2

- 4. Remove both rear tires. Please follow the WSM procedures in Section 204-04A.
- 5. Using a jack stand, support the rear suspension to ride height. See Figure 3.



6. Remove the toe link-to-wheel knuckle bolt and nut. See Figure 4.

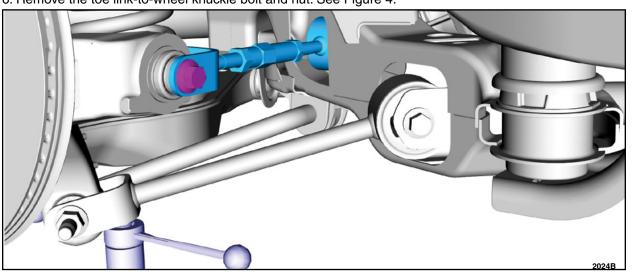



FIGURE 4

NOTE: Please watch the video at the link below to see how to perform steps 7 and 8.

https://bcove.video/3CLDvFK

- 7. Install the toe link to knuckle bolt and nut. Tighten the nut while holding the bolt still with a wrench. See Figure 5.
 - Torque: 111 lb.ft (150 Nm).



NOTE: When functioning properly the toe link ball joints should rotate freely. This inspection step will determine if the ability for the ball joint to rotate freely has been affected, requiring replacement.

8. Using a digital or dial type torque wrench, rotate the toe link to wheel knuckle bolt while keeping the ball joint straight. Do not allow the ball joint to twist as shown in the red picture below. Note the reading off of the torque wrench when the ball joint begins to rotate. See Figure 6.



FIGURE 6

- 9. Repeat steps 5 through 8 on the other side.
- 10. Are the readings over 11 lb. ft (15 Nm)?

For RH side:

- If YES The RH ball joint has FAILED. Proceed to step 14 for replacement instructions on this side
- If NO Proceed to Step 11 for the RH side of the vehicle.

For LH side:

- If YES The LH ball joint has FAILED. Proceed to step 14 for replacement instructions on this side.
- If NO Proceed to Step 11 for the LH side of the vehicle.



- 11. Install the *new* toe link to wheel knuckle bolt and nut with the vehicle suspension at ride height. See Figure 6.
 - Torque: 111 lb.ft (150 Nm).

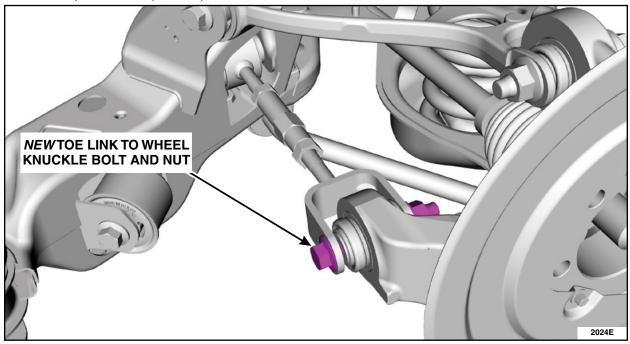
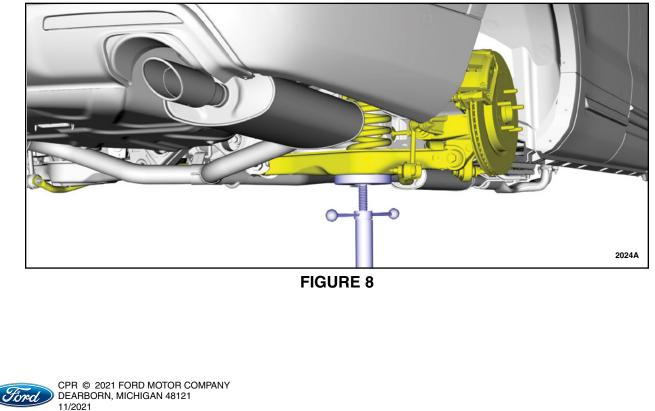


FIGURE 7

12. Remove the jack stand. See Figure 8.



- 13. Install the wheel and tire. Please follow the WSM procedures in Section 204-04A. This completes the recall.
- 14. Remove and discard the toe link to subframe bolt and the toe link. See Figure 9.

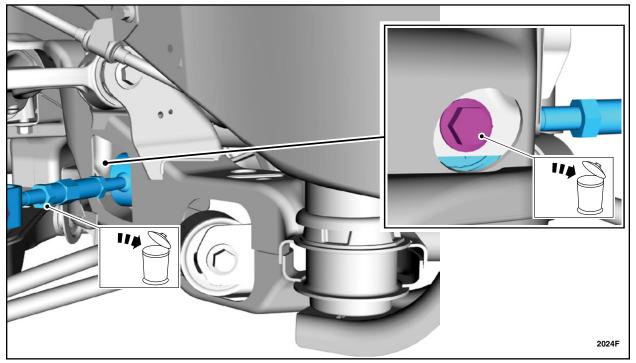


FIGURE 9

- 15. Replace the wheel knuckle. Please follow the WSM procedures in Section 204-02.
 - Do not install the wheels and tires or perform the alignment at this time.
- 16. Install the new toe link. Please follow the WSM procedures in Section 204-02.

17. Perform an alignment. This completes the recall.

IMPORTANT NOTE: Federal law prohibits selling motor vehicle parts or components that are under safety, compliance, or emissions recall. Unless a part is requested to be returned to Ford, all parts replaced under this FSA must be scrapped in accordance with all applicable local, state and federal environmental protection and hazardous material regulations. Refer to the Parts Retention, Return, & Scrapping section of the FSA dealer bulletin for further information.



Ford Motor Company Recall Reimbursement Plan for 21S43

Ford and Lincoln dealers are in the best position to quickly and efficiently process reimbursement requests. However, federal legislation requires all motor vehicle manufacturers to establish processes through which customers may seek recall reimbursement directly from the manufacturer or from the dealers.

Regarding the specific reimbursement plan for Recall # 21S43, owners who have paid for service to remedy the defect or noncompliance must have had that service performed prior to December 3, 2021. After this date, if repairs related to this recall are performed by a non-Ford repair facility in an emergency situation, customers must submit any refund requests through their dealership. As required by this federal regulation, Ford Motor Company submitted the details of its latest General Recall Reimbursement Plan in a letter to the National Highway Traffic Safety Administration (NHTSA) in May 2021. The following is the text of that letter and the Plan:

General Recall Reimbursement Plan

(As submitted to the NHTSA)

Pursuant to the requirements set forth in 49 CFR Part 573 and Part 577 of the Code of Federal Regulations, Ford Motor Company (Ford) is submitting required information pertaining to our general reimbursement plan for the cost of remedies paid for by vehicle owners before they are notified of a related safety recall.

Set forth below is Ford's general plan to reimburse owners and purchasers for costs incurred for remedies in advance of notification of potential safely-related defects or noncompliances pursuant to Part 573.6 (c)(8)(i). This plan has not changed since our February 20, 2019 submission.

Reimbursement Notification

Ford's notice to a vehicle owner in accordance with 49 CFR Part 577 will indicate that Ford is offering a refund if the owner paid to have service to remedy the defect or noncompliance prior to a specified ending date. In accordance with Part 573.13 (c)(2), this ending date will be defined as a minimum of ten calendar days after the date on which Ford mailed the last of its Part 577 notifications to owners, and will be indicated in the specific reimbursement plan available to owners for an individual recall. This notice will direct owners to seek eligible reimbursement through authorized dealers or, at their option, directly through Ford at the following address:

Ford Motor Company P.O. Box 6251 Dearborn, MI 48121-6251

Ford notes that this rule allows for the identification of a beginning date for reimbursement eligibility. Under the rule, an owner who paid to remedy the defect or noncompliance prior to the identified beginning date would not be eligible for reimbursement. Ford generally has not established such a beginning date for reimbursement eligibility and does not presently anticipate changing this general policy. However, in any case where Ford determines a beginning date is appropriate, Ford will indicate that date in the owner notice. As permitted by 577.11(e), Ford may not include a reimbursement notification when all vehicles are well within the warranty period, subject to approval by the agency.

Costs to be Reimbursed

For vehicles, reimbursement will not be less than the lesser of:

- The amount paid by the owner for the remedy that specifically addressed and was reasonably necessary to correct the defect or noncompliance that is the subject of the recall, or
- The cost of parts for the remedy (to be no more than the manufacturer's list retail price for authorized part(s), plus associated labor at local labor rates, miscellaneous fees (such as disposal of waste) and taxes.
- Is towing included here?

For replacement equipment, reimbursement will be the amount paid by the owner for the replacement item (limited by the amount of the retail list price of the defective or noncompliant item that was replaced, plus taxes, where the brand or model purchased by the owner was different than the brand or model that was the subject of the recall). If the item of motor vehicle equipment was repaired, the reimbursement provisions identified above for vehicles will apply.

Ford notes that costs incurred by the owner within the period during which Ford's original or extended warranty would have provided for a free repair of the problem will not be eligible for reimbursement, as provided by Part 573.13 (d)(1).

Entities Authorized to Provide Reimbursement

Ford will continue to use authorized dealers to reimburse owners under the specific reimbursement plans for a particular recall, and will encourage owners to pursue requests for reimbursement directly through dealers to expedite reimbursement. Ford will also provide a mailing address to which customers can, at their option, send requests for reimbursement directly to Ford, as previously noted. Requests for reimbursement sent directly to Ford may take up to 60 days to process. Whether the owner chooses to pursue reimbursement requests through a dealer or directly through Ford, the owner will be directed to submit the required documentation, upon which reimbursement eligibility will be determined.

Required Documentation

The reimbursement determination will depend upon the information provided by the customer. Consistent with Part 573.13 (d)(4) the following information must be submitted:

- Claimant name and address
- Vehicle make, model, and model year
- Vehicle identification number (VIN) and, for replacement equipment, a description of such equipment or, for tires, the model, size and TIN (DOT code)
- Identification of the recall number (either the Ford recall number or the NHTSA recall number)
- Identification of the owner of the recalled vehicle at the time that the pre-notification remedy was obtained
- An original receipt for the pre-notification remedy that includes a breakdown of the amount for parts, labor, other costs and taxes, including costs for the replacement item. Where the receipt covers work other than to address the recall or noncompliance, Ford may require the claimant to separately identify costs that are eligible for reimbursement.
- If the remedy was obtained during the warranty period, documentation indicating that the warranty was not honored or the warranty repair did not correct the problem related to the recall.

Failure to submit all of the above information may result in denial of the reimbursement request.

Additional Information

The Part 577 required owner notice will provide a toll-free telephone number through which specific information about the reimbursement plan can be requested from Ford. This general reimbursement plan will be incorporated into notifications pursuant to Part 573.6 by reference. Information specific to an individual recall also may be incorporated into the Part 573.6 notification.