# N202322231 Seat Belt May Not Be Properly Attached



Release Date: January 2021 Revision: 01

Revision Description: This bulletin has been revised to add the customer notification letter. Please discard all

copies of N202322231.

Attention: It is a violation of Federal law for a dealer to deliver a new motor vehicle or any new or used item of motor

vehicle equipment (including a tire) covered by this notification under a sale or lease until the defect or

noncompliance is remedied.

All involved vehicles that are in dealer inventory must be held and not delivered to customers, dealer traded, or used for demonstration purposes until the repair contained in this bulletin has been performed on the vehicle.

		Model Year			
Make	Model	From	То	RPO	Description
Chevrolet	Blazer	2021	2021		
Chevrolet	Equinox				

Involved vehicles are marked "open" on the Investigate Vehicle History screen in GM Global Warranty Management system. This site should always be checked to confirm vehicle involvement prior to beginning any required inspections and/or repairs.

inco	e been used at one or more fastening locations to secure the seat belt to the vehicle. If an errect bolt was used, the seat belt may not be properly attached to the vehicle. If a seat belt embly is not properly attached to the vehicle, the seat belt may not properly restrain an occupant, easing risk of occupant injury in a crash.
	lers will replace bolts at suspect seat-belt attachment locations.

#### **Parts**

Quantity	Part Name	Part No.
As	Bolt	11611776
Required		

Important: Due to limited initial parts availability, parts should only be ordered when a Dealer has a vehicle with a VIN that is subject to this Recall. If the VIN is subject to this Recall, its recall status in IVH should be listed as "open." We have also attached information below to access involved VINs for your convenience.

**Reminder:** Parts may be removed from Retail Inventory Management (RIM). Dealers should review the affected parts to confirm RIM managed status. Parts may have quantity limiters in effect.

### **Warranty Information**

Labor Operation	Description	Labor Time	Trans. Type	Net Item
9105522	Replace Front Row Seat Belt Retractor Mounting Bolt ADD: Replace Both Left and Right Front Row Seat Belt Retractor Mounting Bolts	0.5 0.4	ZFAT	N/A
9105523	Replace Second Row Seat Belt Retractor and Anchor Bolt	1.2		

#### **Service Procedure**

IMPORTANT: Not all seat belt system attachment bolts within the vehicle require replacement. To determine which seat belt system attachment bolt requires replacement, please click on, download, and launch one of the two files below. If your computer is equipped with Microsoft Excel, click on the first link. If your computer is NOT equipped with Microsoft Excel, click the second link. Once downloaded/open, find (press ctrl-F) the VIN of the vehicle you are servicing to identify the affected location.

https://tis2web.akamai.gm.com/vinlist/n20232223 equinox blazerV2.xlsx https://tis2web.akamai.gm.com/vinlist/n20232223 equinox blazerV2.pdf

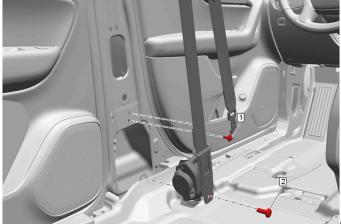
# N202322231 Seat Belt May Not Be Properly Attached



NOTE: The bolt being removed from the vehicle may not have cut the proper threads in the nut when the vehicle was manufactured. If this occurred, expect to feel resistance for the complete bolt length when removing the bolt. When the new bolt is being installed in an unthreaded nut, there will be resistance as the self-threading bolt threads the nut. There will be an initial resistance while the thread is being cut, followed by a reduction in resistance. This is an expected condition. Continue tightening the bolt until the retractor or belt bracket is secured. To complete the installation, tighten the bolt to the proper torque specification.

### Service Procedure for First Row Outer Seatbelt Retractor Mounting Bolt

1. Remove the center pillar lower trim panel. It is not necessary to disconnect the seat belt from any location. Refer to Center Pillar Lower Trim Panel Replacement in SI.



5148395

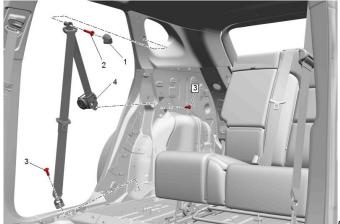
#### NOTE: Driver side shown. Passenger side similar.

- 2. Remove and discard the lower retractor bolt (2).
- Install the new retractor mounting bolt. Refer to the note above for installation details. Tighten the new service bolt to 45 N.m (33 lb. ft).
- 4. Reinstall the center pillar lower trim panel. Refer to Center Pillar Lower Trim Panel Replacement in SI.

#### Service Procedure for Second Row Outer Seatbelt Retractor and Seat Belt Anchor Mounting Bolt (Blazer Models)

NOTE: When performing the following steps, it is not necessary to disconnect the seat belts.

1. Remove the guarter lower rear trim panel. Refer to Quarter Lower Rear Trim Panel Replacement in SI.



5142571

### NOTE: Passenger side shown. Driver side similar.

- 2. Remove the second-row seat belt retractor bolt (3) and seat belt anchor bolts (3) Discard the bolts.
- Install TWO new bolts, one at the seat belt retractor and the second at the seat belt anchor bracket. Refer to the note above for installation details. Tighten the new service bolts to 45 N.m (33 lb. ft).

# N202322231 Seat Belt May Not Be Properly Attached

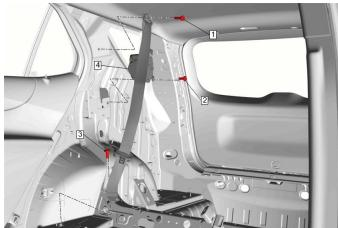


4. Reinstall the quarter lower rear trim panel. Refer to Quarter Lower Rear Trim Panel Replacement in SI.

Service Procedure for Second Row Outer Seatbelt Retractor and Seat Belt Anchor Mounting Bolt (Equinox Models)

NOTE: When performing the following steps, it is not necessary to disconnect the seat belts.

Remove the quarter lower rear trim panel. Refer to Quarter Lower Rear Trim Panel Replacement in SI.



4601607

### NOTE: Passenger side shown. Driver side similar.

- 2. Remove the second-row seat belt retractor bolt (2) and seat belt anchor bolts (3) Discard the bolts.
- 3. Install **TWO** new bolts, one at the seat belt retractor and the second at the seat belt anchor bracket. Refer to the note above for installation details. Tighten the new service bolts to 45 N.m (33 lb. ft).
- Reinstall the guarter lower rear trim panel. Refer to Quarter Lower Rear Trim Panel Replacement in SI.

Dealer Responsibility - For USA & Export (USA States, Territories, and Possessions)

It is a violation of Federal law for a dealer to deliver a new motor vehicle or any new or used item of motor vehicle equipment (including a tire) covered by this notification under a sale or lease until the defect or noncompliance is remedied.

The US National Traffic and Motor Vehicle Safety Act provides that each vehicle that is subject to a recall of this type must be adequately repaired within a reasonable time after the customer has tendered it for repair. A failure to repair within sixty days after tender of a vehicle is prima facie evidence of failure to repair within a reasonable time. If the condition is not adequately repaired within a reasonable time, the customer may be entitled to an identical or reasonably equivalent vehicle at no charge or to a refund of the purchase price less a reasonable allowance for depreciation. To avoid having to provide these burdensome remedies, every effort must be made to promptly schedule an appointment with each customer and to repair their vehicle as soon as possible. In the recall notification letters, customers are told how to contact the US National Highway Traffic Safety Administration if the recall is not completed within a reasonable time.

#### **Dealer Responsibility** – All

All new, used, GM Certified Used, courtesy transportation vehicles, dealer shuttle vehicles, etc. in dealers' possession and subject to this recall <u>must</u> be held and inspected/repaired per the service procedure of this bulletin <u>before</u> customers take possession of these vehicles. Involved vehicles must be held and not delivered to customers, dealer-traded, released to auction, used for demonstration, or any other purpose.

All GM Certified Used vehicles currently in the dealers' inventory within the Certified Pre-Owned Inventory System (CPOIS) will be de-certified and must be held and remedied per the service procedure in this bulletin. Upon submitting an accepted/paid warranty transaction in the Global Warranty Management (GWM) system, the vehicle can be re-certified for sale within the CPOIS system, or once again be used in the CTP program.

Dealers are to service all vehicles subject to this recall at no charge to customers, regardless of mileage, age of vehicle, or ownership, from this time forward.

Customers who have recently purchased vehicles sold from your vehicle inventory, and for which there is no customer information indicated on the dealer listing, are to be contacted by the dealer. Arrangements are to be made to make the

# N202322231 Seat Belt May Not Be Properly Attached



required correction according to the instructions contained in this bulletin. A copy of the customer letter is provided in this bulletin for your use in contacting customers. Recall follow-up cards should not be used for this purpose, since the customer may not as yet have received the notification letter.

In summary, whenever a vehicle subject to this field action enters your vehicle inventory you must take the steps necessary to ensure the program correction has been made before selling the vehicle. In addition, for vehicles entering your facility for service, you are required to ensure the customer is aware of the open field action and make every reasonable effort to implement the program correction as set forth in this bulletin prior to releasing the vehicle.

#### **Dealer Reports**

For dealers with involved vehicles, a listing has been prepared and will be available through GM GlobalConnect Maxis Field Action Reports or sent directly to export dealers. The Inventory tab of the dealer reports will contain VINs that apply to this recall. This information is intended to assist dealers with the **PROMPT COMPLETION** of these vehicles. The Customer In-Service tab will contain customer names and addresses from Motor Vehicle Registration Records. The use of such motor vehicle registration data for any purpose other than follow-up necessary to complete this recall may be a violation of law in several states.

#### Courtesy Transportation - For USA & Canada

Courtesy transportation is available for customers whose vehicles are involved in a product program and still within the warranty coverage period. See General Motors Service Policies and Procedures Manual for courtesy transportation program details.

#### **Customer Notification**

USA & Canada - General Motors will notify customers of this recall on their vehicle (see copy of customer letter included with this bulletin).

Export - Letters will be sent to known owners of record located within areas covered by the US National Traffic and Motor Vehicle Safety Act.

N202322231 Seat Belt May Not Be Properly Attached





# IMPORTANT SAFETY RECALL

January 2021

This notice applies to your vehicle, VIN:	

Dear General Motors Customer:

This notice is sent to you in accordance with the National Traffic and Motor Vehicle Safety Act.

General Motors has decided that a defect, which relates to motor vehicle safety, exists in certain 2021 model year Chevrolet Blazer and Equinox vehicles. As a result, GM is conducting a safety recall. We apologize for this inconvenience. However, we are concerned about your safety and continued satisfaction with our products.

### IMPORTANT

- Your vehicle is involved in GM safety recall N202322231.
- Schedule an appointment with your GM dealer.
- This service will be performed for you at **no charge**.

Why is your vehicle being recalled?

In these vehicles, the wrong seat-belt bolt may have been used at one or more fastening locations to secure the seat belt to the vehicle. If an incorrect bolt was used, the seat belt may not be properly attached to the vehicle. If a seat belt assembly is not properly attached to the vehicle, the seat belt may not properly restrain an occupant, increasing risk of occupant injury in a crash.

What will we do?

Your GM dealer will replace bolts at suspect seat-belt attachment locations. This service will be performed for you at **no charge**. Because of service scheduling requirements, it is likely that your dealer will need your vehicle longer than the actual service correction time of approximately 45 minutes.

What should you do?

You should contact your GM dealer to arrange a service appointment as soon as possible.

Do you have questions?

If you have questions or concerns that your dealer is unable to resolve, please contact the appropriate Customer Assistance Center at the number listed below.

Division	Number	Text Telephones (TTY)
Chevrolet	1-800-630-2438	1-800-833-2438
Puerto Rico – English	1-800-496-9992	
Puerto Rico – Español	1-800-496-9993	
Virgin Islands	1-800-496-9994	

If after contacting your dealer and the Customer Assistance Center, you are still not satisfied we have done our best to remedy this condition without charge and within a reasonable time, you may wish to write the Administrator, National Highway Traffic Safety Administration, 1200 New Jersey Avenue, SE, Washington, DC 20590, or call the toll-free Vehicle Safety Hotline at 1.888.327.4236 (TTY 1.800.424.9153), or go to http://www.safercar.gov. The National Highway Traffic Safety Administration Campaign ID Number for this recall is 20V811.

Federal regulation requires that any vehicle lessor receiving this recall notice must forward a copy of this notice to the lessee within ten days.

Maryann L. Combs Vice President Global Vehicle Safety

GM Recall: N202322231