May 2018 INT FL763-01/02

**Interim Recall** 

NHTSA #18V-192 (School Buses) #18V-193 (Non-School Buses) Transport Canada #18-142

## Subject: TBB SynTec S3B Seat Frames (Non-Restraint Seats)

Models Affected: Thomas Built Buses Saf-T-Liner C2, EFX, and HDX buses and Minotour buses manufactured August 27, 2014, through February 5, 2018.

#### **General Information**

Daimler Trucks North America LLC (DTNA), on behalf of its wholly owned subsidiary, Thomas Built Buses (TBB), has decided that a defect that relates to motor vehicle safety exists on the vehicles mentioned above. This interim action will be available until the final recall remedy begins.

There are approximately 7,300 vehicles involved in this campaign.

Under certain extreme operating conditions, such as adverse road conditions, repetitive shock loads, or occupant abuse, a metal fatigue crack may develop on the S3B seat rear wall mount bracket. Over time, such a crack may propagate and lead to fracturing of the wall mount bracket. A seat with a severely cracked or fractured wall mount bracket may increase the risk of injury to occupants in the event of a crash.

The repair will be the installation of an additional wall bracket between the wall rail and the seat on each suspect seat.

In the interim, customers have been advised that they may continue to operate their vehicles and of steps they can take now to address any seat brackets that may have cracked. As part of the daily pre-trip inspection, Thomas has advised drivers to inspect rear seat mounting brackets where they attach to the seat rail at the side wall. Inspection instructions have been provided to customers. If a customer finds a cracked or broken seat mounting bracket, they are to take the vehicle to an authorized Thomas dealer to have the seat repaired at no charge. *Important: The bus will still require the full recall repair when it is available.* 

#### **Work Instructions**

Please refer to the attached work instructions.

### **Replacement Parts**

Replacement bracket kits for interim repairs are being pre-positioned at dealerships with affected buses in their area. Should a location without kits need to repair a bracket, contact Thomas Built Buses Warranty at (336) 889-4871 for parts.

May 2018 INT FL763-01/02

**Interim Recall** 

NHTSA#18V-192 (School Buses) #18V-193 (Non-School Buses) Transport Canada #18-142

Table 1 – Replacement Parts for INT FL763

Campaign Number	Kit Number	Description	Qty.
INT FL763-01 INT FL763-02	Left Seat Kit	TBB 219032 – SEAT REINF BRKT KIT LEFT S3B NON-REST  1 ea Left Hand Seat Mounting Bracket  1 ea U-Bolt  1 ea Plate 2 ea Nuts	1 kit per seat
	Right Seat Kit	TBB 219033 – SEAT REINF BRKT KIT RIGHT S3B NON-REST  1 ea Right Hand Seat Mounting Bracket  1 ea U-Bolt  1 ea Plate 2 ea Nuts	1 kit per seat

Table 1

#### **Removed Parts**

Please follow Warranty Failed Parts Tracking shipping instructions for the disposition of all removed parts.

### **Labor Allowance**

Table 2 - Labor Allowance

Campaign Number	Procedure	Time Allowed (Hours)	SRT Code	Corrective Action
INT FL763-01 INT FL763-02	Repair one cracked/broken seat mounting bracket	0.3	996-R040A	12 – Repair Recall/Campaign
	Repair each additional cracked/broken bracket, if needed	0.1	996-R040B	12 – Repair Recall/Campaign

Table 2

### **Claims for Credit**

You will be reimbursed for your parts, labor, and handling by submitting your claim through the Warranty system within 30 days of completing this campaign. Please reference the following information in OWL:

- Claim Type is Recall Campaign.
- In the Campaign field, enter the campaign number (INT FL763-01 or INT FL763-02).
- In the Primary Failed Part field, enter 25-FL763-000.
- In the Parts section, enter the appropriate part number(s) as shown in the Replacement Parts Table. Repair seats with a cracked or broken bracket only, do not repair all brackets on a bus at this time.

Daimler Trucks
North America LLC

May 2018 INT FL763-01/02

**Interim Recall** 

NHTSA#18V-192 (School Buses) #18V-193 (Non-School Buses) Transport Canada #18-142

- In the Labor section, enter the appropriate SRT from the Labor Allowance Table. Claim 996-R040A for the first bracket repaired. If additional brackets on a bus require repair, also claim 996-R040B once for each additional bracket repaired (this is expected to be rare).
- The VMRS Component Code is T99-999-018 and the Cause Code is A1 Campaign.
- This interim repair will end when the final recall repair is available.

IMPORTANT: OWL must be viewed prior to performing this interim repair to ensure the vehicle is involved and has not been previously completed.

Contact the Warranty Campaigns Department at (336) 889-4871, from 8:00 a.m. to 5:00 p.m. Eastern Time, Monday through Friday, via Web inquiry at AccessFreightliner.com / My Tickets and Submit an Inquiry, if you have any questions or need additional information.

The letter notifying U.S. and Canadian vehicle owners is included for your reference.

Any lessor is required to send a copy of the recall notification to the lessee within 10 days. Any subsequent stage manufacturer is required to forward this notice to its distributors and retail outlets within five working days.

May 2018 INT FL763-01/02

**Interim Recall** 

NHTSA #18V-192 (School Buses) #18V-193 (Non-School Buses) Transport Canada #18-142

## **Copy of Interim Notice to Owners**

Subject: TBB SynTec S3B Seat Frames (Non-Restraint Seats)

This notice is sent to you in accordance with the requirements of the National Traffic and Motor Vehicle Safety Act. This notice is sent to you in accordance with the Canadian Motor Vehicle Safety Act.

Daimler Trucks North America LLC, on behalf of its wholly owned subsidiary, Thomas Built Buses, Inc., has decided that a defect which relates to motor vehicle safety exists on specific Saf-T-Liner C2, EFX, and HDX and Minotour school and non-school buses manufactured August 18, 2014, through February 5, 2018.

Under certain extreme operating conditions, such as adverse road conditions, repetitive shock loads, or occupant abuse, a metal fatigue crack may develop on the S3B seat rear wall mount bracket. Over time, such a crack may propagate and lead to fracturing of the wall mount bracket. A seat with a severely cracked or fractured wall mount bracket may increase the risk of injury to occupants in the event of a crash.

An additional wall bracket will be installed between the wall rail and the seat on each suspect seat.

This is the first of two notices you will receive regarding this subject. This letter is to inform you of an upcoming Recall and provide important information regarding steps you may take in the interim. Thomas Built Buses is currently securing parts and will notify you when the repair is available. *When you receive the second notice*, please contact your authorized Thomas dealer to schedule the recall for your vehicle. You may continue to operate your vehicle in the interim.

Before the remedy is available, there are steps you can take to address any seat brackets that may have cracked. As part of the daily pre-trip inspection, Thomas advises drivers to inspect rear seat mounting brackets where they attach to the seat rail at the side wall. Inspection instructions are enclosed for your use. If a cracked or broken seat mounting bracket is found, please take your vehicle to an authorized Thomas dealer to have the seat repaired at no charge. Important: The bus will still require the full recall repair.

If you do not own the vehicle that corresponds to the identification number(s), which appears on the Recall Notification, please return the notification to the Warranty Campaigns Department with any information you can furnish that will assist us in locating the present owner.

If you have any questions about this recall, please contact the Warranty Department at (336) 889-4871, 8:00 a.m. to 5:00 p.m. Eastern Time, Monday through Friday. If you are not able to have the defect remedied without charge and within a reasonable time, you may wish to submit a complaint to the Administrator, National Highway Traffic Safety Administration, 1200 New Jersey Avenue, SE, Washington, DC 20590; or call the Vehicle Safety Hotline at (888) 327-4236 (TTY: 800-424-9153); or to http://www.safercar.gov. In Canada, you may contact Transport Canada-road safety, 80 rue Noel, Gatineau, Quebec J8Z 0A1 or call 1-800-333-0510.

THOMAS BUILT BUSES WARRANTY DEPARTMENT Enclosure

May 2018 INT FL763-01/02

**Interim Recall** 

NHTSA#18V-192 (School Buses) #18V-193 (Non-School Buses) Transport Canada #18-142

### **CUSTOMER INSPECTION INSTRUCTIONS**

## **TBB SynTec S3B Seat Frames**

## Identifying Affected SynTec S3B Seats (Non-Restraint Type)

Look at the aisle side of the seat. There is **no** brace between the legs on the aisle side. See **Figure 1**. (If there is a brace, the seat does not need to be inspected.)




Figure 1

### **Seat Bracket Inspection**

1. Look at the seat mounting bracket. It is behind the seat, at the seat rail along the wall. See **Figure 2**. (A flashlight may be helpful.)



Figure 2

2. Is the bracket intact? Is the bracket cracked or broken? See Figure 3, Items A and B.

May 2018 INT FL763-01/02

**Interim Recall** 

NHTSA #18V-192 (School Buses) #18V-193 (Non-School Buses) Transport Canada #18-142




Figure 3

### What to do if a Bracket is Cracked or Broken

If a cracked or broken seat mounting bracket is found, please contact your Thomas Built Buses dealer as soon as possible to have it repaired at no charge.

For assistance locating a dealer, contact the Warranty Department at (336) 889-4871.

May 2018 INT FL763-01/02

**Interim Recall** 

NHTSA #18V-192 (School Buses) #18V-193 (Non-School Buses) Transport Canada #18-142

## **Interim Work Instructions**

## Subject: TBB SynTec S3B Seat Frames (Non-Restraint Seats)

## **Interim Seat Bracket Repair**

IMPORTANT: Repair cracked/broken brackets on non-restraint seats only. Do not repair all brackets on a bus at this time.

- 1. Confirm the VIN is included in the recall. See ICI18-012. Use Ctrl-F to search for the VIN or body serial number.
- 2. Park the vehicle, shut down the engine, make sure the shifter is in Park or Neutral, set the parking brake, chock the tires.
- 3. Remove the seat cushion. See Figure 1.

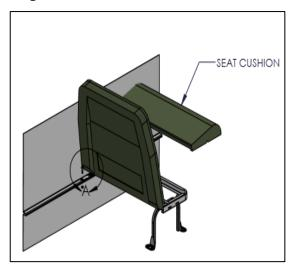


Figure 1: Remove Seat Cushion

May 2018 INT FL763-01/02

**Interim Recall** 

NHTSA #18V-192 (School Buses) #18V-193 (Non-School Buses) Transport Canada #18-142

4. Remove the rear seat rail nut and bolt using a 9/16 inch socket, swivel adaptor, and an open-end wrench. See **Figure 2**.

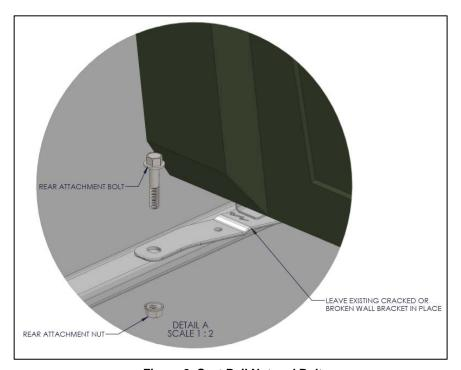


Figure 2: Seat Rail Nut and Bolt

May 2018 INT FL763-01/02

#### Interim Recall

NHTSA #18V-192 (School Buses) #18V-193 (Non-School Buses)

Transport Canada #18-142

- 5. Place the new bracket over the existing, broken bracket and install the seat rail nut and bolt. (Reposition the broken piece to its original placement.) Do not tighten at this point. See Figure 3, Item A.
- Install the U-bolt, plate, and nuts. Using a 1/2 inch socket, tighten to 5 lbf lbs See Figure 3, Item B.

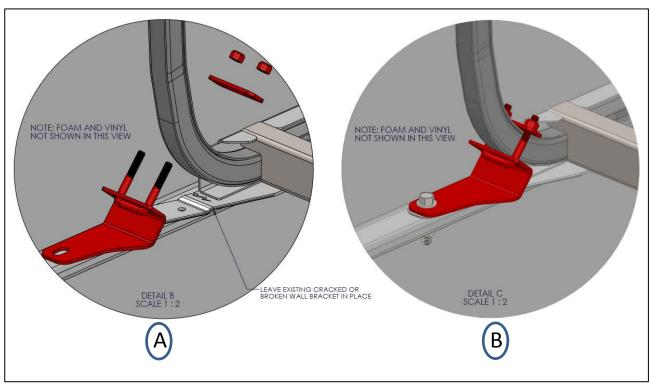


Figure 3: Addition of the New Bracket

- 7. Tighten the rear seat rail nut and bolt to 12 lbf lbs.
- Install the seat cushion.
- If more than one bracket is cracked or broken, repeat this procedure for each cracked/broken bracket. (This is expected to be rare.)
- 10. Remove the chocks from the tires.