# Common Types Of Collisions this type of format as a handout for discussion. Between Bicyclists & Mobased on the crash shown in the picture. Do you like this as is or

NHTSA will develop more examples

Then we will create a simulation picture. Do you like this as is or have other suggestions?

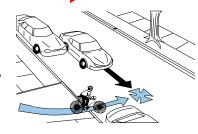
## What Happens

# What It Looks Like

## What Bicyclists Should Do

# **Bicyclist Comes From Alley or Driveway**

Often called a "midblock rideout," this is the most frequent crash type for young riders and occurs soon after the bicyclist enters the roadway from a driveway, alley, or curb without slowing, stopping, or looking for traffic. The bicyclist's sudden entry leaves the motorist too little time to avoid a collision.

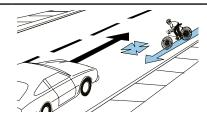


#### Always stop and look.

Look left-right-left for traffic before entering a roadway.

# **Bicyclist is Riding the Wrong Way**

Motorists do not expect traffic to be approaching from the wrong direction. This creates a situation for a crash, which is the main reason why it is unlawful to ride facing traffic.

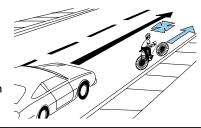


#### Go with the flow.

Always ride on the right side of the road, with traffic, just like cars do. It's the law.

# **Motorist Overtaking (Passing a Bicyclist)**

This type of crash occurs because the motorist fails to see and react to the bicyclist until it is too late. This type is more frequent at night, on narrow rural roads and often involves driver inattention and/or impaired driving.

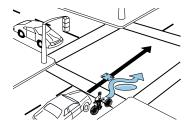


#### Avoid riding at night.

Avoid dark conditions, narrow roads, and roads with highway speeds over 35 mph. Use white front lights, red rear reflectors or lights, and special retro-reflective clothing if you must ride at night.

# **Bicyclist Makes Left Turn or Suddenly Swerves**

The bicyclist swerves to the left without checking traffic or without signaling and moves into the path of an overtaking vehicle. The motorist does not have time to avoid a collision.

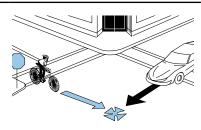


## Be predictable.

Always ride in a straight line. When preparing to change your lane position, look behind you and yield to overtaking traffic. When making a turn, use the proper hand signal.

# **Failure to Obey Stop Signs**

Also called "stop sign rideout," this crash occurs when the bicyclist enters an intersection that is controlled by a traffic signal and collides with a motor vehicle approaching from an uncontrolled lane. The bicyclist fails to stop or slow before entering the intersection. This dangerous action does not give the motorist enough time to avoid a collision



## Obey all traffic signals and signs.

Watch for traffic signals. Walk your bicycle across busy intersections.

For more information on bicycle safety, visit the National Highway Traffic Safety Administration (NHTSA) Web site at: www.nhtsa.dot.gov

